serko

Annual Shareholders Meeting – 18 August 2021

IMPORTANT NOTICE

- This presentation has been prepared by Serko Limited. All information is current at the date of this presentation, unless stated otherwise. All currency amounts are in NZ dollars unless stated otherwise.
- Information in this presentation
 - is for general information purposes only, and does not constitute, or contain, an offer or invitation for subscription, purchase, or recommendation of securities in Serko Limited for the purposes of the Financial Markets Conduct Act 2013 or otherwise, or constitute legal, financial, tax, financial product, or investment advice;
 - should be read in conjunction with, and is subject to Serko's Interim Financial Statements and Annual Reports, market releases and information published on Serko's website (www.serko.com);
 - includes forward-looking statements about Serko and the environment in which Serko operates, which are subject to uncertainties and contingencies outside Serko's control Serko's actual results or performance may differ materially from these statements;
 - includes statements relating to past performance information for illustrative purposes only and should not be relied upon as (and is not) an indication of future performance;
 - may contain information from third-parties believed to be reliable, however, no representations or warranties are made as to the accuracy or completeness of such information.
- Non-GAAP financial information does not have a standardised meaning prescribed by GAAP and therefore may not be comparable to similar financial information presented by other entities. The non-GAAP financial information included in this release has not been subject to review by auditors. Non-GAAP measures are used by management to monitor the business and are useful to provide investors to access business performance. Refer to Serko's latest earnings announcement for descriptions of the non-GAAP measures used by management.



Chairperson Welcome Claudia Batten



SERKO'S BOARD



Claudia Batten



Simon Botherway



Clyde McConaghy



Darrin Grafton



Bob Shaw

ORDER OF MEETING

Chairperson Address

CEO Address Shareholder Q&A Formal Business & Resolutions


General Business

Chairperson Address

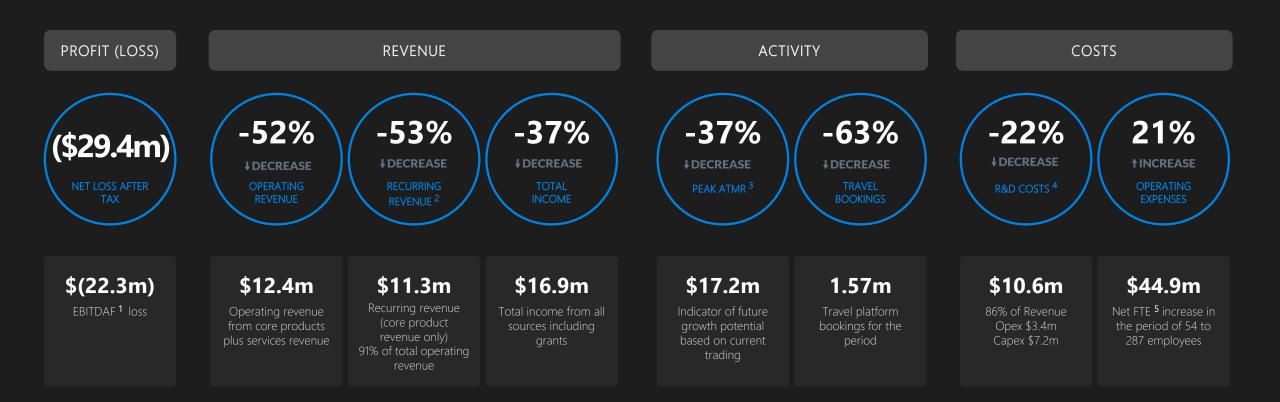
Claudia Batten

OUR MISSION

We're on a mission to connect the world's business travellers with the universe of travel content, providing travel buyers with the content, information and services they need at every stage of the journey to create a connected trip.



FY21: WEATHERING THE PANDEMIC



INVESTING FOR THE OPPORTUNITY



New equity raised in oversubscribed capital raising



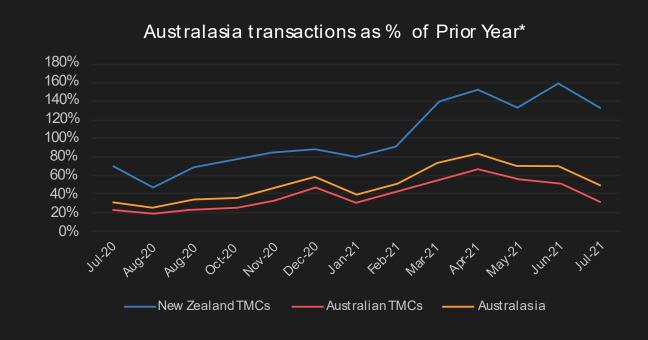
Cash on hand at the end of July 2021



Average Cash burn /month Q1 FY22

WHILE MANAGING FOR UNCERTAINTY

- New Zealand domestic travel bookings have remained very strong, exceeding pre-Covid levels.
- Australian domestic travel bookings have continued to fluctuate.
- We are prudently managing our capital.
 Cash burn averaged \$2.6 million/month through Q1, within our guidance range of \$2 million to \$4 million.





GOVERNANCE EVOLVING AS WE GROW



Driving to be a more responsible organisation through the incorporation of Environmental, Social and Governance practices and disciplines into our strategy and organisation.



Continuing to strive towards best practice remuneration and diversity policies.



Managing board succession to deliver the skills the evolving organisation needs.



Simon Botherway



Jan <u>D</u>awson



OUTLOOK



- We remain optimistic travel will recover and we are investing to position Serko for that recovery.
- The extent and pace of the recovery is uncertain.
- Our expansion into new markets will continue, with a weather eye on trading conditions, and keeping our cash burn within our guidance range.
- As we complete the Booking.com for Business migration and European business travel resumes after the summer break, we expect transactions to increase on this platform, resulting in material revenue over the second half of the year. We will continue to update the market on key metrics and trends as we conclude the migration.
- We continue to be unable to forecast revenue for the FY22 year with any certainty at this time.

CEO Presentation

Darrin Grafton



THE BUSINESS TRAVEL EXPERIENCE STILL SUCKS

Booking a trip is complex. It involves engaging with multiple suppliers, interpreting complex, disparate information and accessing numerous apps or tools.

Choice can be overwhelming. Simple changes can be frustrating. Post-trip reconciliation can be maddening.

It's no wonder most people complain that business travel is a chore.



MARKET CONDITIONS THAT CREATE THE OPPORTUNITY FOR SERKO




The business travel supply chain is highly fragmented.

There is no simple way for buyers to get everything they need in one place, with one profile, through a single application.



The business travel market of buyers is highly dispersed.

There is no simple way for sellers to access the full spectrum of business travel buyers from SMEs to Enterprise in a single distribution channel.



ZENO BRINGS TRAVEL SUPPLIERS AND TRAVELLERS TOGETHER

The world's travel content

The world's business travel buyers

CONTENT

Air Rail Accommodation Rental Car Airport Parking* Airport Transfers Dining* Meeting Rooms*

SERVICES

Carbon Offset*
Risk Management*
Travel Budget
Expense Management
Disruption*
Insurance*

zeno



- Simple
- Personalised
- Unified
- Controlled



^{*}These content and service offerings are planned or in development

Our plan on a page

OUR VISION

The reinvention of business travel retailing with the world's first business travel marketplace.

OUR MISSION

We're on a mission to connect the world's business travellers with the universe of travel suppliers, providing travel buyers with the content, information and services they need at every stage of the journey to create a connected trip.

STRATEGIC SUMMARY

Leverage our strength in A/NZ to expand into international markets through strategic alliances that enable the business model transformation from an OBT to a B2B Marketplace.

OUR 5 STRATEGIC PILLARS



A/NZ

Expand A/NZ customer base through continued investment in product innovation.



NORAM

Enter the NORAM market through TMCs and by capturing direct corporate clients.



BOOKING.COM

Become the leading digital business travel platform for SME's in partnership with Booking.com.



BUILD OUT THE MARKETPLACE MODELScaling the technology platform to enable connectivity to a broader range of partners.



BUILD TEAM SERKO TO ENABLE SCALE-UP

Acquire and develop talent and create the organisation foundations for a successful scale-up.

CONSOLIDATING OUR LEADERSHIP IN A/NZ



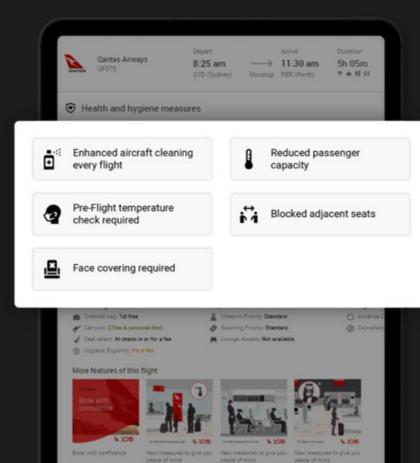
Expanding A/NZ customer base through continued investment in product innovation.

Driving ARPB¹ growth in Australasia with value added content including:

- Carbon offset²
- Covid risk mitigation²
- Enhanced corporate travel policy compliance²
- NDC airline content



New Zealand domestic travel recovering well, but Australia tempered by ongoing lockdowns.



Red e-Deal (NDQW14)



DRIVING INTO NORTH AMERICA





DRIVING INTO NORTH AMERICA

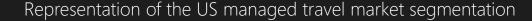


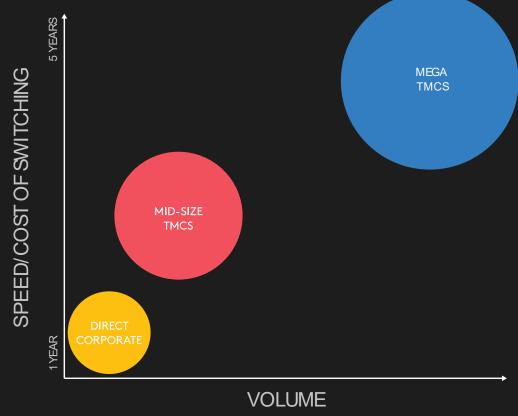
Validation phase in North America is complete, Zeno brand now has a presence in market that is driving pipeline growth.



Three market segments:1

- Mega TMCs (~75% market share)
- Mid market TMCs (~25% market share)
- Direct to Enterprise (Fortune 500)

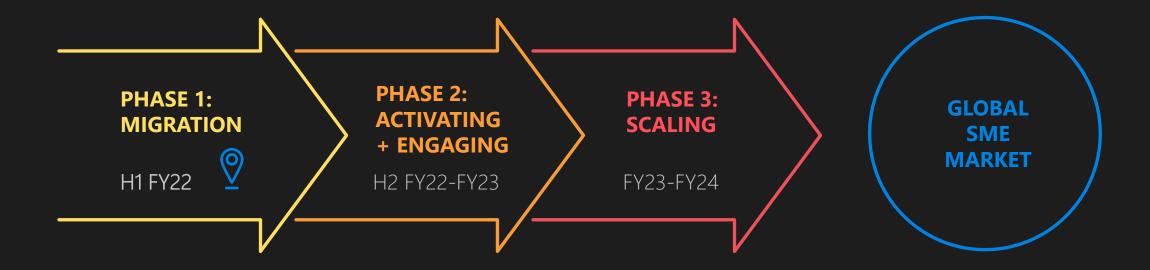




Size of circle indicates size of opportunity



BOOKING.COM FOR BUSINESS: A GLOBAL SME SOLUTION



BOOKING.COM FOR BUSINESS



Connected trip (Accommodation + Flight) now available in 15 countries.



More than 200,000 activated businesses on the platform.



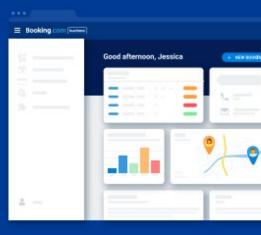
Over 5,000 new customers acquired in July.



Users in 180+ countries across 10 languages.

Booking.com business

Meet your new travel assistant



Booking.com for Business is the everybody- wins travel platform. Book complete trips and pick from one of the broadest selections of stays and transportation options.





Book end-to-end trips including transportation and accommodations



Faster bookings with Al power and express check-out



Cheaper

Great prices with no booking fees or platform costs



Safer

Know exactly where your travelers are staying anytime



Happier

Delight all business stakeholders, from travelers to the CFO

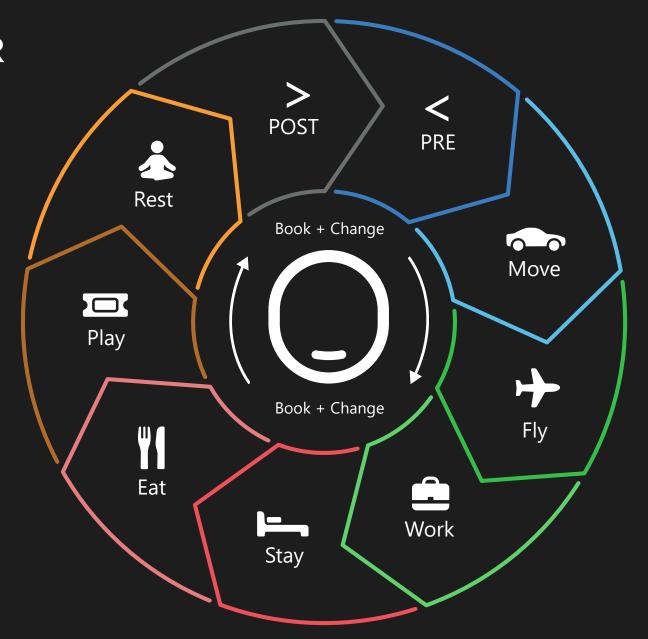
Business travel solved for all

for individuals

for teams

for companies like yours

BUILDING OUT OUR CONNECTED TRIP VISION



SCALING TEAM SERKO

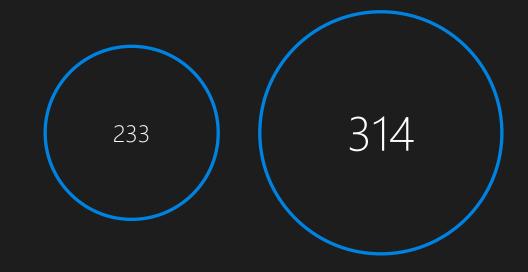


Shane Sampson
CHIEF FINANCIAL OFFICER



Rachael Satherley
CHIEF PEOPLE OFFICER

In FY21 we added 81 FTEs to Serko's global workforce*





zeno

Well positioned for the eventual recovery in global markets as we scale up to achieve our global ambitions.



New Zealand performing well,
Australia expected to follow as public health conditions stabilise.



Our North
American business
is positioned for the
travel recovery.



Our partnership with Booking.com for Business is progressing well. We are in the final stages of migration which, once complete, will give us a better idea of booking trends.



We have made great progress scaling our people and systems for growth.

THANK YOU

APPENDIX

DEFINITIONS

- Peak ATMR (Annualised Transactional Monthly Revenue) is a non-GAAP measure. Serko uses this as a useful indicator of recurring revenues from Serko products. It is calculated by annualising the combination travel and expense platform monthly revenues for the most recent non-seasonal month. The travel platform revenue is annualised by taking the monthly online booking transactions divided by the number of weekdays for that month multiplied by the average ARPB and multiplied by 260 days. The expense platform revenue is based on the monthly revenue from active users multiplied by 12 months.
- ARPB (Average Revenue Per Booking) is a non-GAAP measure. Serko uses this as a useful indicator of the combined value from transactional
 booking fees and the supplier commissions earned from the travel platform. It is calculated by taking total travel platform booking revenue
 and supplier commission revenue divided by the total number of bookings.
- Recurring product revenue is a non-GAAP measure and is the recurring revenue derived from transactions and usage of Serko products by contracted customers. It excludes revenues from customised software development (services revenue).
- Operating revenue is a non-GAAP measure excluding income from grants and finance income, while total income includes grants.
- R&D (Research & Development) costs is a non-GAAP measure representing the internal and external costs related to R&D both expensed and
 capitalised.
- Operating Costs is a non-GAAP measure which excludes costs relating to taxation, interest, depreciation, and amortisation charges.
- EBITDAF is a non-GAAP measure representing Earnings Before the deduction of costs relating to Interest, Taxation, Depreciation and Amortisation and Fair value remeasurement of contingent consideration.
- FTE = Full Time Equivalent employee.

