

5 October 2021

The Manager
ASX Market Announcements
Australian Securities Exchange
Exchange Centre
Level 4
20 Bridge Street
Sydney NSW 2000

Australian Foundation Investment Company Limited ABN 56 004 147 120 Level 21, 101 Collins St Melbourne VIC 3000 T 03 9650 9911 F 03 9650 9100 invest@afi.com.au afi.com.au

**Electronic Lodgement** 

## Australian Foundation Investment Company Limited 2021 Annual General Meeting Presentation

Dear Sir / Madam

The following presentation will be delivered to shareholders at the Company's Annual General Meeting to be held today.


Yours faithfully

Matthew Rowe Company Secretary

Authorised for release by the Company Secretary

AUSTRALIAN FOUNDATION INVESTMENT COMPANY

# **Annual General Meeting** 2021



#### **Board Members**



John Paterson Chairman and Independent Non-Executive Director



Mark Freeman Managing Director



Rebecca Dee-Bradbury
Independent Non-Executive
Director



**Craig Drummond**Independent Non-Executive
Director



Julie Fahey Independent Non-Executive Director



**Graeme R Liebelt**Independent Non-Executive
Director



David A Peever Independent Non-Executive Director



Catherine M Walter AM
Independent Non-Executive
Director



Peter J Williams
Independent Non-Executive
Director




AUSTRALIAN FOUNDATION INVESTMENT COMPANY

## **Annual General Meeting**

2021

Presentation



#### **Disclaimer**

Australian Foundation Investment Company Limited and its subsidiary AICS (AFSL 303209), their related entities and each of their respective directors, officers and agents (together the Disclosers) have prepared the information contained in these materials in good faith. However, no warranty (express or implied) is made as to the accuracy, completeness or reliability of any statements, estimates or opinions or other information contained in these materials (any of which may change without notice) and to the maximum extent permitted by law, the Disclosers disclaim all liability and responsibility (including, without limitation, any liability arising from fault or negligence on the part of any or all of the Disclosers) for any direct or indirect loss or damage which may be suffered by any recipient through relying on anything contained in or omitted from these materials.

This information has been prepared and provided by AICS. To the extent that it includes any financial product advice, the advice is of a general nature only and does not take into account any individual's objectives, financial situation or particular needs. Before making an investment decision an individual should assess whether it meets their own needs and consult a financial advisor.

## **Our Company**

Invests in Australian and New Zealand companies – looking for quality for the long term.

Largest listed investment company on the ASX at \$9.4bn at 31 August 2021 (also listed on NZX), 160k shareholders, full transparency from being listed, independent Board of Directors providing strong governance.

Shareholders own the 'management rights' to the portfolio – no external funds management business deriving an income from the portfolio.

Management expense ratio of 0.14% with no performance fees.

Long term investor with low turnover – tax has less of a negative impact on shareholder returns compared with high turnover funds.

Long history of growing/stable fully franked dividends.

Team manages three other funds – Djerriwarrh, Mirrabooka and AMCIL which adds significantly to the effectiveness of the investment process and idea generation.



#### **Investment Team**



**David Grace**Portfolio Manager



**Kieran Kennedy** Portfolio Manager



Brett McNeill Portfolio Manager



**Nga Lucas** Investment Analyst



Rosie Malcolm Portfolio Manager



**Andrew Sutherland**Portfolio Manager



Olga Kosciuczyk Investment Analyst



Stuart Low Investment Analyst



Jaye Guy Investment Analyst



**Jeremy Moore** Dealer



Gilbert Battistella Graduate Investment Analyst



Nicky Sun Graduate Investment Analyst



## Long term value in the context of recent market moves

Price to Book -S&P/ASX 200 Index





Source: FactSet



Source: FactSet



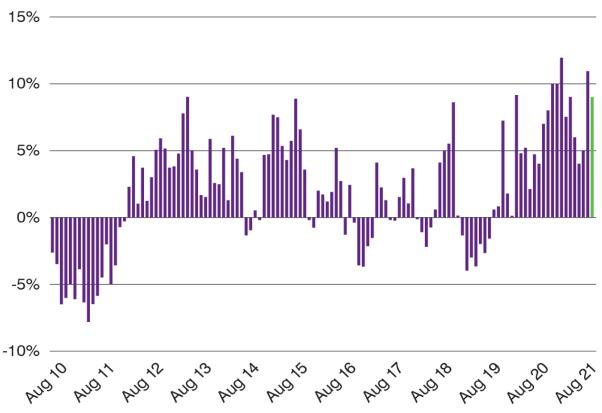
## **Result Summary**

	20	21		2021		
Profit for the Year	\$235.1m		\$240.4m in 2020. Down 2.2%	Total Portfolio Return	31.9% Including franking*	S&P/ASX 200 Accumulation Index including franking* 29.1%
Fully Franked Dividend	14¢	24¢	24 cents total in 2020	Management Expense Ratio	0.14%	0.13% in 2020
Total Shareholder Return	35.2%		Share price plus dividend, including franking*	Total Portfolio	\$9.1b	Including cash at 30 June. \$7.2 billion in 2020



<sup>\*</sup>Assumes an investor can take full advantage of the franking credits

### AFIC's share price relative to the NTA - 31 August 2021









## **Investment Objectives**

The Company aims to provide shareholders with attractive investment returns through access to a growing stream of fully franked dividends and growth in capital invested.

The Company's primary investment goals are:

- to pay dividends which, over time, grow faster than the rate of inflation; and
- to provide attractive total returns over the medium to long term.



## Our investment process – how we assess quality

Uniqueness of Assets Competitive landscape, leadership position, can the assets be replicated Barriers to entry, sustainability of competitive advantage, track record of new entrants, Long-term Sustainability threat of substitution Pricing power, bargaining power of suppliers, government interference, exposure to Independence commodity cycles Owner/driver model, insider buying/selling, track record, remuneration incentives, People corporate governance Volatility and quality of earnings, cash flow analysis **Earnings Consistency** Balance sheet gearing, structure of the debt book, dividend policy, ability to invest for Financial Strength future growth



## Our investment process – focus on long term quality

Long term investor in companies, not traders of share prices

Identify quality companies with sound growth prospects that we can buy at a reasonable price

This supports our belief in the power of compounding returns from great businesses

Our research process is built on observing the key characteristics of a company that our experience indicates will produce strong investment returns



## Long-term approach

AFIC invests in high quality companies and benefits from compounding returns.

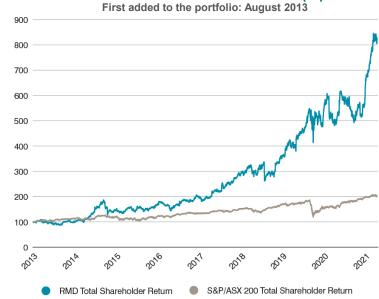
S&P/ASX 200 Total Shareholder Return



## ARB Total Shareholder Return (%) First added to the portfolio: November 2010

1,100
1,000
900
800
700
600
500
400
300
200
100

## ResMed RMD Total Shareholder Return (%)





ARB Total Shareholder Return

## **ESG** is integrated into our investment framework



#### Approach to Environmental, Social and Governance (ESG) factors

- Assessment of ESG risk factors is an important part of our investment process as the sustainability of a business is a key input in our assessment of a company.
- As a long-term investor, we seek to invest in companies that have strong governance and risk management processes, which includes consideration of environmental and social risks.
- We regularly review companies to ensure ongoing alignment with our investment framework.



#### **Engagement with companies**

Voting on resolutions is one of the key functions that a shareholder has in ensuring better long-term returns and management of investment risk:

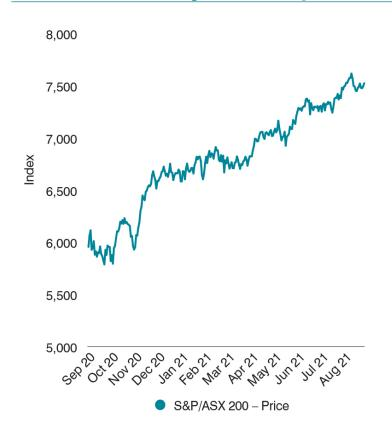
- We conduct our own evaluation of the merits of any shareholder resolution and take input from proxy advisors.
- We vote on all company resolutions as part of our regular engagement with companies.
- We actively engage with companies when we have concerns those resolutions are not aligned with shareholders' interests.

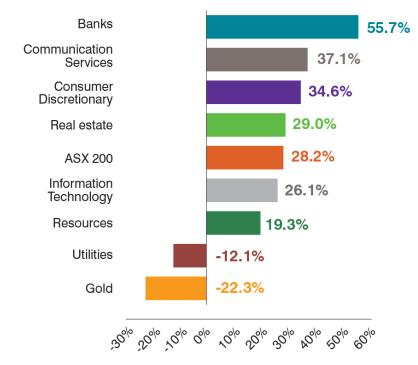






## Market and key sector performance\* - Year to 31 August 2021





<sup>\*</sup> includes dividends but not franking



## **Portfolio performance metrics**

## Portfolio performance, including franking\* - per annum returns to 31 August 2021



<sup>\*</sup> Assumes an investor can take full advantage of the franking credits. AFIC's portfolio return is also calculated after management fees, income tax and capital gains tax on realised sales of investments.

Past performance is not indicative of future performance.

## Over the 4-year period to 31 August 2021 AFIC has a higher portfolio return with less volatility than the S&P/ASX 200 Index (both exclude franking)



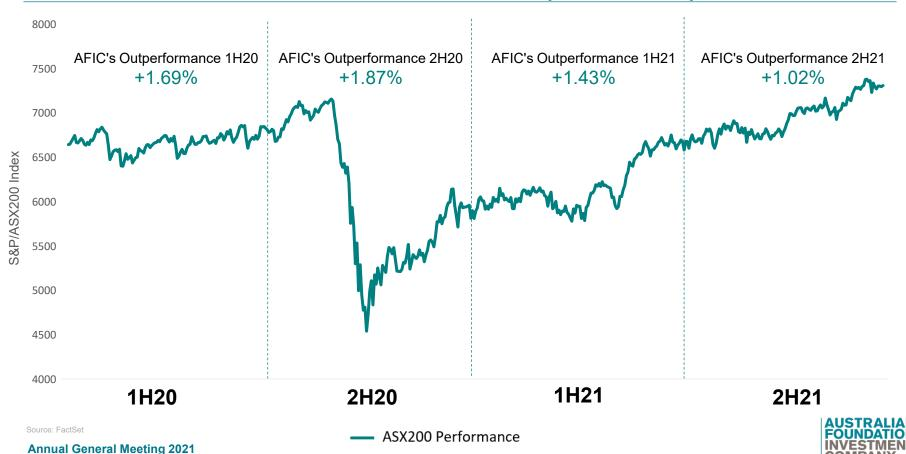
Note AFIC share price returns have a significantly lower volatility (beta and standard deviation) than the Index.

Source: Mercer Investment Performance Survey of Wholesale-Equity - Australia. Note AFIC's return is after tax paid and

costs. The universe for Wholesale-Equity - Australia returns are before tax and after fees

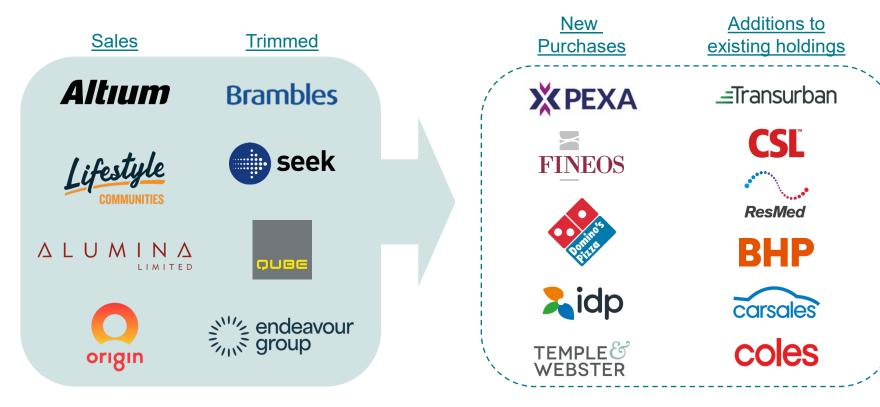


## **AFIC's Performance relative to the Index (FY20-FY21)**



20

## **Portfolio Update - Recent Transactions**





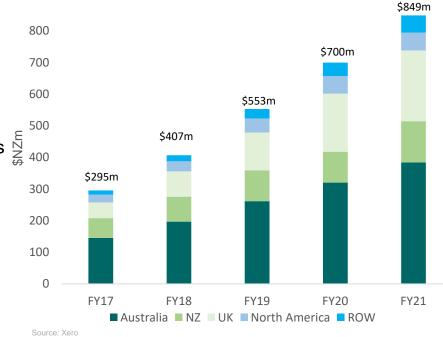






- Strong market positions in Australia, New Zealand and the UK with growing presence in rest of world
- Software-as-a-service (SAAS) revenue model and leading SAAS economics delivers superior returns
- Cloud accounting penetration continues to grow globally driven by Government digitization initiatives
- Strong subscriber and ARPU growth supported by high R&D investment and acquisitions
- Long runway of growth with large growing global addressable markets

#### Xero Revenue: FY17-FY21





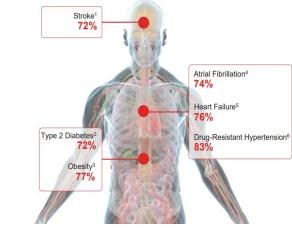


- Dominant market position in used car classifieds in Australia with 4.4m average monthly unique audience (4.5x lead over nearest competitor).
- Growing contribution from international businesses, now represents ~35% of group profit.
- "Carsales Select" to facilitate a fully digital car buying/selling experience for consumers and dealers.





- Market leader in the treatment of Obstructive Sleep Apnea (OSA).
- Condition remains largely undiagnosed. Proven link between the incidence of obesity and requirement for OSA treatment.
- Significant investment in Research and Development being 7% of sales.
- Resmed investing in raising consumer awareness around OSA.
- High return on capital with a strong balance sheet.



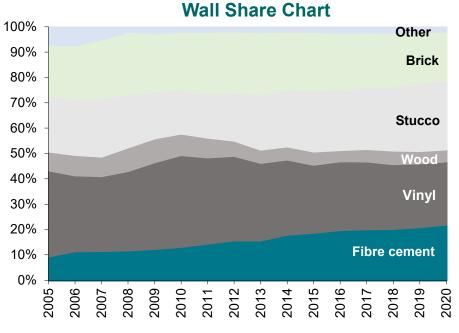
Sleep apnea is more than 80% undiagnosed... ... and is highly prevalent in other chronic conditions







- Market leader in fibre cement siding with more than 90% market share
- Fibre cement market share has doubled since 2005, all other materials have declined.
- Favourably exposed to the shift to lightweight materials being less carbon intensive
- High return on capital and strong balance sheet.

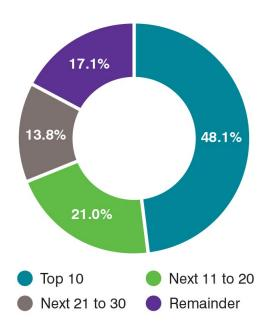


Source: Macquarie, US Census Bureau's Characteristics of Housing survey



## Top 30 holdings – 31 August 2021

#### Total Portfolio 64 Holdings

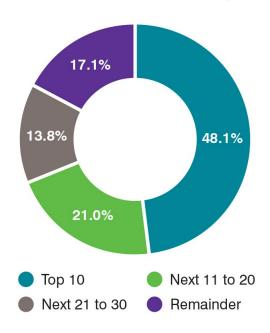


Rank	Company	% of Portfolio
1	Commonwealth Bank of Australia	8.4%
2	CSL	7.3%
3	BHP Group	6.5%
4	Wesfarmers	4.7%
5	Westpac Banking Corporation	4.3%
6	Macquarie Group	3.9%
7	Transurban Group	3.7%
8	National Australia Bank	3.3%
9	Mainfreight	3.1%
10	Woolworths Group	2.9%



## Top 30 holdings – 31 August 2021 continued

#### Total Portfolio 64 Holdings

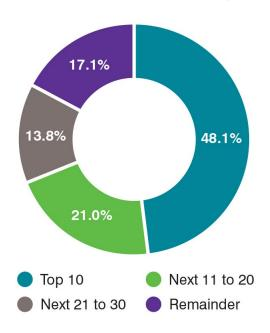


6 of Portfolio
2.7%
2.5%
2.2%
2.2%
2.2%
2.2%
1.9%
1.8%
1.7%
1.6%



## Top 30 holdings – 31 August 2021 continued

#### Total Portfolio 64 Holdings



Rank	Company	% of Portfolio
21	Carsales.com	1.6%
22	Reece	1.6%
23	Coles Group	1.6%
24	Ramsay Health Care	1.4%
25	Xero	1.3%
26	ASX	1.3%
27	Fisher & Paykel Healthcare Corporation	1.3%
28	Seek	1.3%
29	IRESS	1.2%
30	Brambles	1.2%







#### **Outlook**

- We are mindful of:
  - China growth slowing.
  - Inflationary environment and potential end of rate easing cycle.
  - Company dividends recovering.
- C Outlook for earnings growth remains solid, companies with international earnings relatively better positioned to deliver.
- Use Holding a diversified portfolio of quality companies remains appropriate.



#### **International Portfolio**

- ⊕ Invested a small amount (\$47m/50bps) in International companies in May 2021.
- Portfolio holdings in 39 companies.
- Performance so far has been encouraging.
- Applying the AFIC way of investing to International companies.
- Use Looking to build a consistent track record.



AUSTRALIAN FOUNDATION INVESTMENT COMPANY