

Important disclaimer

The information in this presentation has been prepared by Auckland Council for general information purposes only. By listening to or reading this presentation, you acknowledge and agree to the contents of this disclaimer.

Auckland Council makes no representation or warranty as to the accuracy, adequacy, reliability, completeness or currency of any statements, estimates or opinions or other information contained in this presentation. This presentation has been prepared in good faith but has not been independently verified. Certain information and data contained in this presentation was derived by Auckland Council from other sources.

This presentation may contain forward looking information including estimates, forecasts and projections. This forward looking information speaks only as of the date of this presentation and is based on assumptions which may or may not prove to be correct. No express or implied representations or warranties are, or will be, made by Auckland Council or any other person as to the accuracy or completeness of this forward looking information or the reasonableness of any assumptions that underpin it. The forward looking information involves known and unknown risks, uncertainties and other factors, which may cause actual results, performance or achievements to differ materially from any future results, performance or achievements expressed or implied by this forward looking information. This includes, in particular, the duration and long-term impact of the COVID-19 pandemic, and the long-term impact on Auckland Council's business, which is highly uncertain. Any opinions expressed in this presentation reflect the judgement of Auckland Council as the date hereof, and do not bind Auckland Council. Except as required by law or regulation (including the NZX Listing Rules), Auckland Council undertakes no obligation to provide any additional or updated information whether as a result of new information, future events or results or otherwise. Any internet site addresses provided in this presentation are for reference only and, except as expressly stated otherwise, the content of any such internet site is not incorporated by reference into, and does not form part of, this presentation.

This presentation does not, and is not intended to, constitute an offer, invitation or recommendation by Auckland Council to any person to subscribe for, purchase or otherwise deal in any financial products. Any person considering investing in a financial product offered by Auckland Council must refer to the relevant offer document that has been expressly issued by Auckland Council for that purpose and the disclosures provided expressly in connection with those financial products and should take their own independent financial and legal advice on their proposed investment. This presentation is proprietary to Auckland Council and may not be copied, disclosed or used without Auckland Council's express written consent.




Mihi

Noho mai rā Tāmaki Makaurau, moana waipiata, maunga kākāriki. Mai i ngā wai kaukau o ngā tūpuna, ki ngā puke kawe i ngā reo o te tini, i puta ai te kī mōu. Tū ana he maunga, takoto ana he raorao, heke ana he awaawa. Ko ō wahapū te ataahua, ō tāhuna te mahora, te taiao e whītiki nei i a koe he taonga tuku iho. Tiakina kia meinga tonu ai koe ko 'te taone taioreore nui o te ao, manakohia e te iwi pūmanawa'. Tāmaki Mākaurau tirohia te pae tawhiti he whakairinga tūmanako mō ngā uri whakaheke o āpōpō, te toka herenga mō te hunga ka takahi ake mā ō tomokanga, te piriti e whakawhiti ai tō iwi ki ngā huarahi o te ora. Tāmaki Mākaurau e toro whakamua. hīkina te mānuka. Tērā te rangi me te whenua te tūtaki. Maranga me te rā, he mahi māu me tīmata, ka nunumi ana ki te pō, whakatārewahia ō moemoeā ki ngā whetū. Ko te oranga mutunga mōu kei tua i te taumata moana. Whakatuwherahia ō ringa, kūmea mai k i tō uma. Tāmaki Makaurau he tāone ūmanga kurupounamu koe; tukua tō rongo kia rere i te ao.

Tāmaki Makaurau who bestrides shimmering seas, and verdant mountains. From the bathing waters of our forebears, and hills that echo with voices that acclaim. Your mountains stand lofty, your valleys spread from them and your streams run freely. Your harbours are majestic, your beaches widespread, the environment that surrounds you is a legacy. Take care of it so that you will always be known as 'the world-class city where talent wants to be'. Tāmaki Makaurau looking to the future, repository of our hopes for generations to come, anchor stone for those who venture through your gateway, and the bridge that connects your citizens to life. Tāmaki Makaurau moving on, accepting all challenges. Where even heaven and earth might meet. Rise with the sun as there is work to be done and when evening comes, allow your dreams to glide among the stars. Perpetual health and growth is beyond the horizon of cresting waves. Open your arms and pull them to your embrace. Tāmaki Makaurau, you are a city where valued business and enterprise thrives; let your good name traverse the world.





Contents

Overview and key focus areas	5
Group financial highlights	9
Funding approach and debt market activity	17
Sustainable finance programme	23
Appendix	31
Contact details	35



Overview and key focus areas



New Zealand overview



5.1m New Zealand's population

0.67 NZD/USD Exchange Rate





NZ\$345b New Zealand's GDP

NZD/EUR Exchange Rate



4.9% Annual GDP Growth 3.2%

Unemployment Rate





5.9%

New Zealand's annual CPI

1.00% Official Cash Rate







Auckland overview



38% of New Zealand's GDP

1.72m

Auckland population





200+

ethnicities in Auckland and 49% of the workforce born overseas 34%

of New Zealand's population





1st

most liveable city globally*

out of every 10 New Zealanders forecast to live in Auckland by 2048









Key focus areas

- COVID-19 response
- Major capital projects
- Budget 2023
- Water reforms
- Local government election
 October 2022



Group financial highlights



Group financial highlights (31 December 2021)

Strong Operational Cashflows Significant Investment Programme

Asset Base

Increased Net Debt

\$788m

\$917m

\$63.9b

\$10.5b

Operating cashflows before gains and losses

Capital investment

Total assets

Net debt





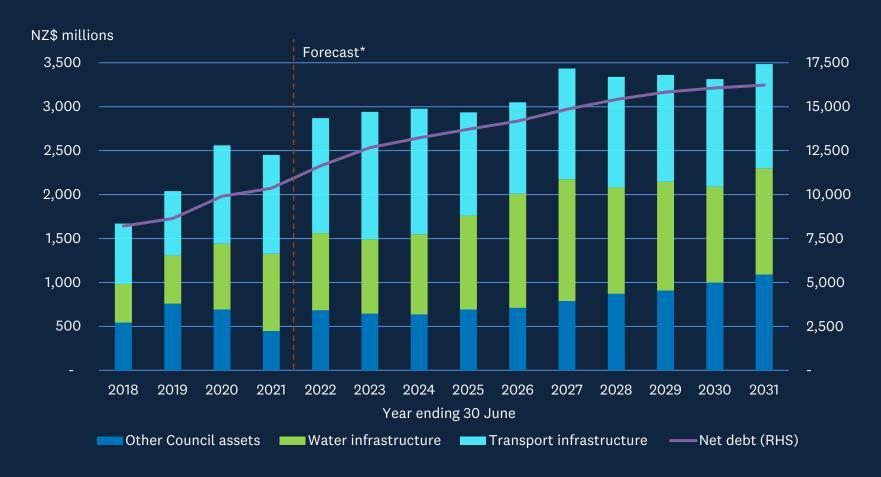
Revenue and expenditure



^{*}Forecast based on Long Term Plan 2021-2031



Capital investment



^{*}Forecast based on Long Term Plan 2021-2031



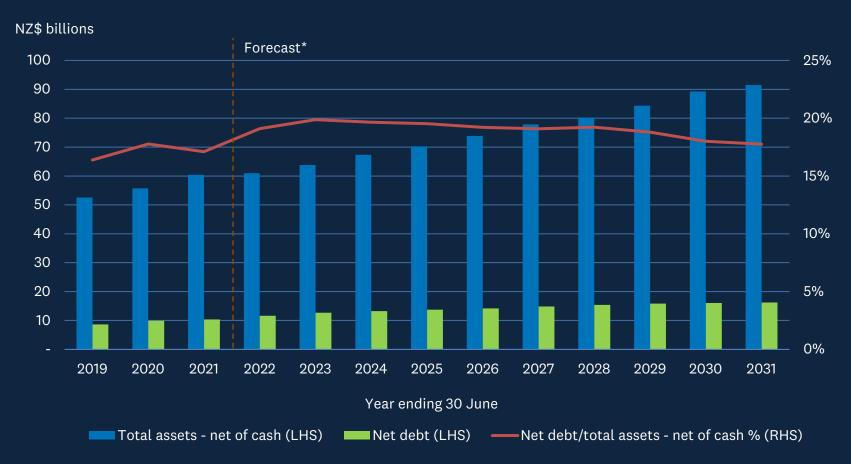
Capital funding sources



^{*}Forecast based on Long Term Plan 2021-2031



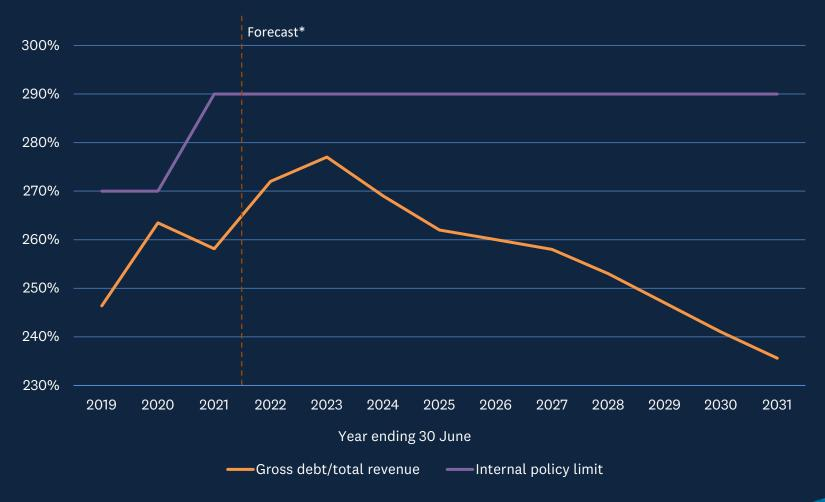
Net debt to assets



^{*}Forecast based on Long Term Plan 2021-2031



Gross debt to revenue ratio



^{*}Forecast based on Long Term Plan 2021-2031



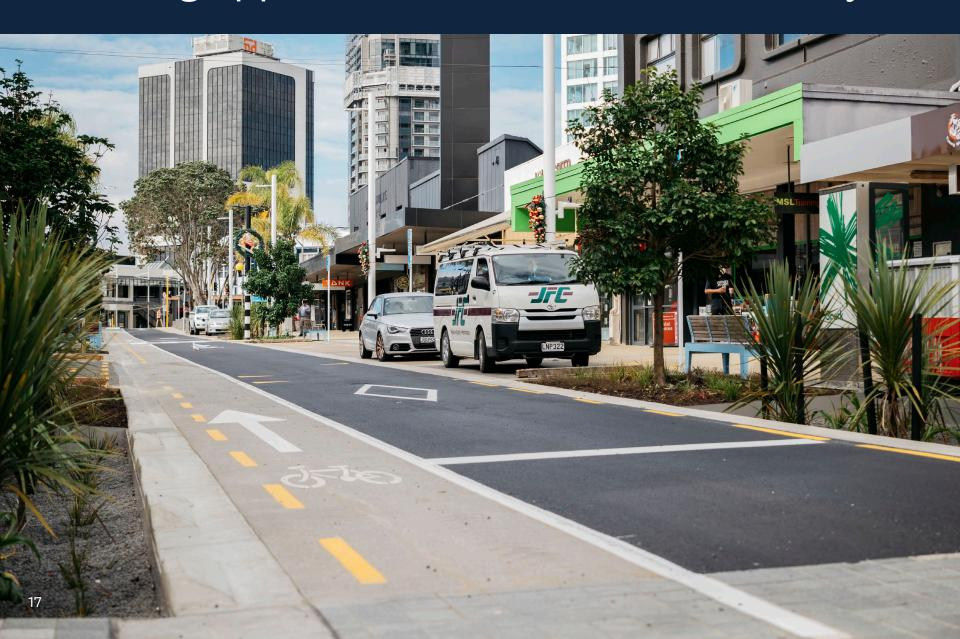
Balance after capital accounts (% of total revenues)



^{*}Forecast based on Long Term Plan 2021-2031



Funding approach and debt market activity

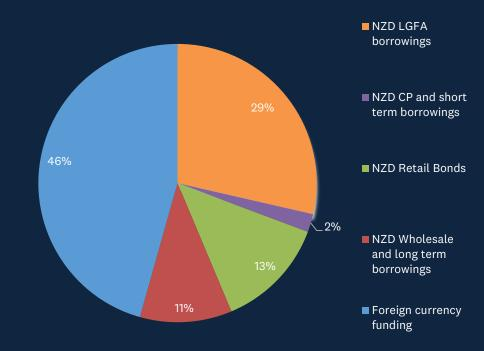


Funding diversity

(as at 31 December 2021)

- Gross debt of NZ\$11.8 billion
- Weighted average term of 5.9 years
- LGFA* 24% of LGFA's total lending vs cap of 40% of LGFA's total lending
- Backed by up to NZ\$1.3 billion LGFA and bank standby facilities
- 5 Green bonds of NZD2.0
 billion (NZD and EUR issues)
 = 17% of total debt

Auckland Council Group funding mix





^{*} Local Government Funding Agency

Debt maturity profile

(as at 31 December 2021)

NZ\$ millions 1,800 1,600 1,400 1,200 1,000





Credit rating

Rating target AA/Aa2 is a core treasury policy

Moody's Aa2 (Stable Outlook) reaffirmed Nov 2021

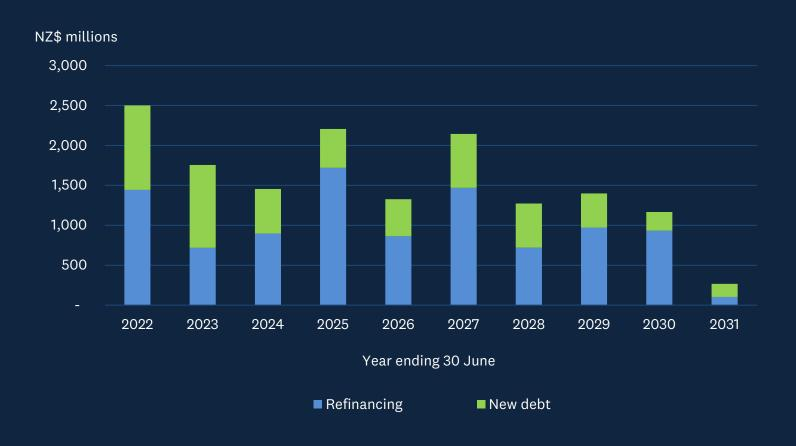
"The rating outlook is stable, reflecting the Council's well established institutional framework which includes flexibility to adjust revenue and spending, and ensures strong governance practices through reporting and planning requirements."

S&P Global Ratings AA (Stable Outlook) reaffirmed Oct 2021

"We expect the council's financial management, resilient local economy, and New Zealand's institutional settings to continue to support the council's credit profile."



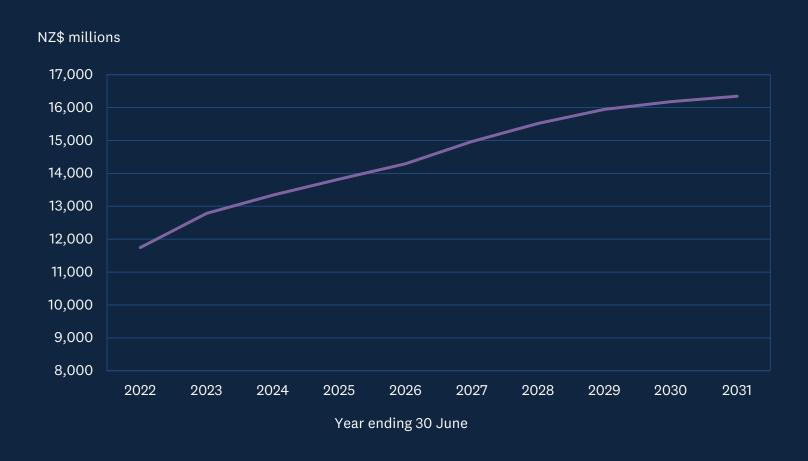
Annual debt requirement forecast*





^{*}Forecast based on Long Term Plan 2021-2031

Projected debt forecast*



^{*}Forecast based on Long Term Plan 2021-2031





Our approach to sustainability


- Our approach to sustainability is framed by the Auckland Plan 2050 (www.theaucklandplan.govt.nz).
- The Auckland Plan 2050 is our longterm spatial plan to ensure Auckland grows in a way that will meet the opportunities and challenges of the future.



Auckland

- It considers how we will address our key challenges of high population growth, shared prosperity, and environmental degradation.
- Auckland Council has plans and strategies to support the delivery of the Auckland Plan 2050, including Te Tāruke-ā-Tāwhiri: Auckland's Climate Plan, Auckland's regional response to climate change.

Te Tāruke-ā-Tāwhiri: Auckland's Climate Plan



Auckland Council's strategic response to climate change is driven by two core goals:

- Climate mitigation: To reduce greenhouse gas emissions by 50 per cent by 2030, and achieve net zero emissions by 2050.
- Climate adaptation: To adapt to the impacts of climate change by ensuring we plan for the changes we face under our current emissions pathway.

<u>Te Tāruke-ā-Tāwhiri: Auckland's Climate Plan</u> is <u>Auckland's long-term approach to climate action.</u>

 The plan identifies eight priority areas for action on climate change that deliver broad environmental, economic, social and health benefits for all Aucklanders.



Our sustainable finance journey

Auckland signs the Paris Pledge for Action

in support of the objectives in the <u>Paris Agreement</u> to limit global temperature rise to less than 2 degrees Celsius and raise ambition before the agreement takes effect in 2020.



2016

April 2018

Auckland Council establishes its <u>Green Bond Framework</u> (changed in 2020 to a Sustainable Finance Framework).

June 2018

Auckland Council issues its first green bond, raising \$200 million to fund electric trains and associated infrastructure.

Auckland Council becomes a member of the Climate Leaders Coalition

committing to alignment with the Paris Agreement, public transparency on emissions, setting targets for emissions reductions and influencing emissions reductions in supply chains



2018

July 2020

Auckland Council adopts
<u>Te Tāruke-ā-Tāwhiri, Auckland's Climate Plan.</u>

September 2020

The Auckland Council Group issues \$500 million o unsubordinated 30-year fixed rate green bonds.

September 2020

Auckland Council Group publishes its inaugural climate-related risk disclosure.



2020



Auckland joins the <u>C40 Cities</u> Climate Leadership Group

Auckland joins the C40 Cities Climate Leadership Group. C40 membership enhances and resources Auckland's ability to work with and learn from leading cities facing similar climate challenges around the globe.



2017

New Zealand's National Institute for Water and Atmospheric Research

impacts of climate change on the Auckland Region to 2110. This research allows us to better understand the risks, vulnerabilities and opportunities associated with our changing climate so we can better plan, invest and build for the future.



2019

Auckland Council becomes a founding member of the Aotearoa Circle

June 2019

Auckland Council publishes its first Green Bond Annual Report

June 2019

Auckland declares a <u>Climate Emergency</u> which includes the requirement to include climate impact statements in all Auckland Council committee reports.

July 2019

Auckland Council issues its second green bond and \$150 million is raised to fund electric trains and cycleways.



reaffirming Auckland's commitment to protecting our environment, strengthening our economy and building a more equitable future.



2021

February 202

Auckland Council commits to C40's Leadership Standards for 2021-2024, a new global benchmark for climate ambition and leadership.

August 202

Auckland Council becomes a signator to the C40 Divest/Invest Declaration.



Overview of sustainable finance framework

The objective of raising capital under this framework is to reflect and align Auckland Council's funding with specific assets or projects that support the achievement of the Auckland Plan 2050.

Use of proceeds

- Financing of planned projects and assets with positive environmental outcomes.
- Contribute to a low carbon and climate resilient future.
- Conform to the eligibility criteria or refinance of corporate debt that supports eligible assets.
- Eligibility criteria include low carbon transportation etc.

Management of proceeds

- Preference to maintain a larger eligible asset pool than green bonds issued.
- Track receipt and use of proceeds via internal reporting systems, including maintaining a detailed eligible asset register.
- Unallocated proceeds generally held in cash or cash equivalent instruments.
- Endeavour to disburse funds to eligible assets within 24 months.

Process of evaluation and selection

- Treasury Management Steering Group manage the asset selection process.
- Professional judgement, discretion and sustainability knowledge is applied.
- Conformance and alignment to principles, eligibility criteria and Auckland Plan objectives.
- Including market standards such as Climate Bond Standards and EU Taxonomy.

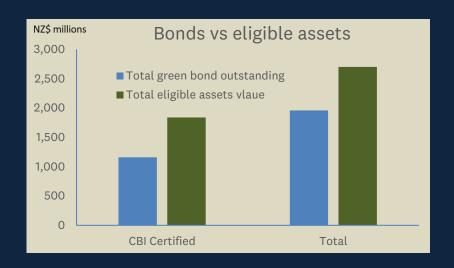
Reporting

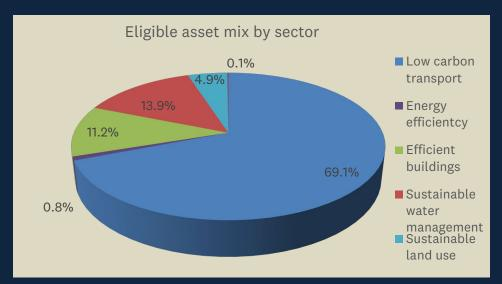
- Annually publish the use of proceeds report
- · Annually publish the impact report.
- Reports available on council's website and reported to securities exchanges.



Green bonds

- First New Zealand entity to issue a green bond in New Zealand - June 2018.
- Five NZD equivalent green bonds = NZ\$1.96 billion (includes a NZ\$500 million, 30year bond and a EUR500 million 10- year bond).





- Eligible Assets Schedule updated in June 2021 to NZ\$2.7 billion.
- Assets include electric trains, cycleways, new rail tunnel and stations, bus transfer stations, LED street lighting, efficient buildings and water assets.

Green bond funded asset impacts

 Distance travelled by bike has increased by 204% since 2012.



The net emissions
 reduction from electric
 trains was estimated to be
 20,000 tCO2e in financial
 year 2019.



 City Rail Link will at least double Auckland's rail network capacity.



 Sustainable water infrastructure will provide uninterrupted, high-quality water supply as demand grows and resilience in the event of a natural disaster.



 The Puketutu Island project has diverted 112,729.8 tonnes of waste from landfill during financial year 2021.






External review process and reporting

- Will seek post-issuance assurance at least once during the term of the green bond.
- May seek external review (assurance) option.
- May seek CBI certification for individual bond issues.
- May seek other forms of independent review.

Since the establishment of Auckland Council's sustainable finance programme, EY has provided Annual assurance on our green bond documentation, including our sustainable finance framework and use of proceeds statements.

Latest EY assurance report can be found here



Link to our green bond page





Revenue and Expenditure - 31 December 2021

For the period (NZ\$m)	Six months to 31 Dec 2021*	Restated Six months to 31 Dec 2020*	Restated Year to 30 Jun 2021	Year to 30 Jun 2020
Rates revenue	2,111	1,973	1,976	1,877
Services and other revenues	1,716	1,619	3,339	3,291
Total revenue	3,827	3,592	5,315	5,168
Operating expenses	2,077	2,000	3,997	3,972
Finance costs	239	200	408	444
Total expenses	2,316	2,200	4,405	4,416
Operating surplus before gains and losses	1,511	1,392	910	752
Surplus after income tax	1,946	1,603	1,837	35

^{*} Unaudited results

Note: The group changed its accounting policy in relation to Software as a Service arrangements at 1 July 2021, on a retrospective basis from 1 July 2020 onwards. The comparative information in this table have been restated except for Year to 30 Jun 2020.



Financial Position - 31 December 2021

As at (NZ\$m)	31 Dec 2021*	Restated 31 Dec 2020*	Restated 30 Jun 2021	30 Jun 2020
Cash and short-term deposits	1,353	609	326	308
Total assets	63,883	58,162	60,724	55,991
Borrowings	11,819	10,733	10,687	10,214
Total liabilities	16,634	16,489	16,019	16,142
Net assets	47,249	41,673	44,705	39,849
Net debt to total assets	16.4%	17.4%	17.1%	17.7%

^{*} Unaudited results

Note: The group changed its accounting policy in relation to Software as a Service arrangements at 1 July 2021, on a retrospective basis from 1 July 2020 onwards. The comparative information in this table have been restated except for 30 Jun 2020.



Cash Flow - 31 December 2021

For the period (NZ\$m)	Six months to 31 Dec 2021*	Restated Six months to 31 Dec 2020*	Restated Year to 30 Jun 2021	Year to 30 Jun 2020
Operating cash flow	788	855	1,705	1,370
Investing cash flow	(1,740)	(1,163)	(2,311)	(2,497)
Funding cash flow	1,192	604	605	1,131
Net increase/(decrease) in cash and cash equivalents and bank overdrafts	240	296	(1)	4

^{*} Unaudited results

Note: The group changed its accounting policy in relation to Software as a Service arrangements at 1 July 2021, on a retrospective basis from 1 July 2020 onwards. The comparative information in this table have been restated except for Year to 30 Jun 2020.



Contact details

Group Chief Financial Officer

Peter Gudsell

Tel: +64 9 890 2301

Email: peter.gudsell@aucklandcouncil.govt.nz

Group Treasurer

John Bishop

Tel: + 64 9 977 6598

Email: john.bishop@aucklandcouncil.govt.nz

Funding Manager

Andrew John

Tel: + 64 9 977 6592

Email: andrew.john@aucklandcouncil.govt.nz

Senior Corporate Sustainability Advisor

Helen Mahoney

Tel: +64 21 581 839

Email: helen.mahoney@aucklandcouncil.govt.nz

https://www.aucklandcouncil.govt.nz/





