

4 May 2023

The Manager
ASX Market Announcements
Australian Securities Exchange
Exchange Centre
Level 4
20 Bridge Street
Sydney NSW 2000

Australian Foundation Investment Company Limited ABN 56 004 147 120 Level 21, 101 Collins St Melbourne VIC 3000 T 03 9650 9911 F 03 9650 9100 invest@afi.com.au afi.com.au

Electronic Lodgement

Australian Foundation Investment Company Limited (AFIC) Net Tangible Asset (NTA) Backing - Correction

AFIC attaches a revised NTA announcement, which replaces the NTA released on 3 May 2023. The revised NTA has corrected the total value of the top 25 investments, all other information remains unchanged.

Matthew Rowe Company Secretary

Release authorised by the Company Secretary





Monthly net tangible asset (NTA) backing per share and top 25 investments as at 30 April 2023

	Before Tax*	After Tax*
30 April 2023	\$7.26	\$6.14
31 March 2023	\$7.10	\$6.02

^{*} The before and after tax numbers relate to the provision for deferred tax on the unrealised gains in the Company's investment portfolio. The Company is a long term investor and does not intend disposing of its total long term investment portfolio. Under current Accounting Standards, the Company is required to provide for tax on any gains that may arise on such a theoretical disposal, after the utilisation of brought forward losses.

Key facts

Investment objectives: AFIC aims to provide shareholders with attractive investment returns through access to a growing stream of fully franked dividends and enhancement of capital invested over the medium to long term.

Benchmark: S&P/ASX 200 Accumulation Index. **Size of portfolio:** \$9.0 billion at 30 April 2023.

Low Management cost: 0.16 per cent, no additional fees. Investment style: Long-term, fundamental, bottom-up. Suggested investment period: Five years to 10 years or longer.

Net asset backing: released every month with

top 25 investments.

franking

Listed on ASX and NZX: code AFI.

Key benefits

Diversified portfolio primarily of ASX-listed Australian equities.

Tax-effective income via fully franked dividends.

Consistent after tax paid investment returns achieved over the long term.

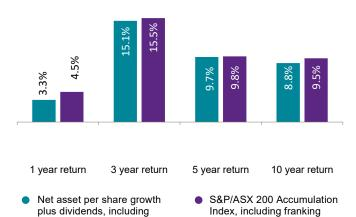
Professional management and an experienced Board, investment and management team.

Low-cost investing.

Ease of investing, transparent ASX pricing, good liquidity in shares

Shareholder meetings on a regular basis.

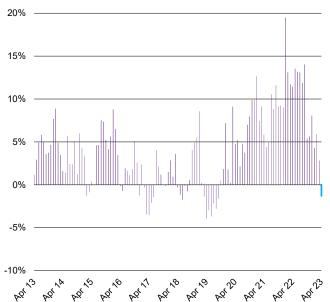
Portfolio performance percentage per annum-periods ending 30 April 2023*



^{*} Assumes an investor can take full advantage of the franking credits. AFIC's portfolio return is also calculated after management fees, income tax and capital gains tax on realised sales of investments. It should be noted that Index returns for the market do not include management expenses or tax.

Past performance is not indicative of future performance.

Share price premium/discount to NTA



Release authorised by Matthew Rowe, Company Secretary
Australian Foundation Investment Company Limited (AFIC) – ABN 56 004 147 120

Level 21, 101 Collins Street, Melbourne Victoria 3000 (03) 9650 9911 | invest@afi.com.au | afi.com.au

Share Registrar

Computershare Investor Services Pty Ltd investorcentre.com/au/contact

1300 662 270 (in Australia) +61 3 9415 4373 (outside Australia)

Market commentary

The S&P/ASX 200 Accumulation Index was up 1.9% over the month of April as a slowing inflation rate (albeit still very high) prompted a reassessment on the need for any further rate hikes from the RBA.

The Real Estate sector, in particular, bounced back from its heavy decline in March in response to this environment and was up 5.3% over the month. Other sectors to perform very well over the month of April were Information Technology, up 4.8%, Industrials, up 4.5% and Healthcare, up 3.7%. The Banks also rebounded in the month, up 3.0%, as the US banking market stabilised following intervention by the regulatory authorities there.

The only sector to record a negative performance in April was the Resources sector which was down 2.3% as iron ore prices fell in response to lagging demand from China.

For more information visit our website: afi.com.au

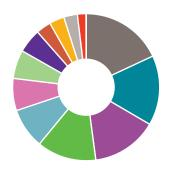
Portfolio facts

Top 25 investments valued at closing prices at 28 April 2023

Total 7,069.3			
25	ALS	99.9	1.1%
24	Fisher & Paykel Healthcare	100.3	1.1%
23	ARB Corporation	116.3	1.3%
22	Sonic Healthcare	117.6	1.3%
21	Reece	137.4	1.6%
20	ResMed	148.0	1.7%
19	Carsales.com*	160.7	1.8%
18	Amcor	170.8	1.9%
17	Coles Group*	176.8	2.0%
16	James Hardie Industries	181.7	2.1%
15	Goodman Group	186.4	2.1%
14	Mainfreight	188.9	2.1%
13	Woodside Energy Group*	195.7	2.2%
12	ANZ Group Holdings	197.2	2.2%
11	Rio Tinto	209.0	2.4%
10	Telstra Group	212.7	2.4%
9	Woolworths Group*	285.5	3.2%
8	Westpac Banking Corporation	339.9	3.8%
7	National Australia Bank*	362.7	4.1%
6	Wesfarmers	383.1	4.3%
5	Macquarie Group*	408.8	4.6%
4	Transurban Group*	411.1	4.6%
3	CSL	719.9	8.1%
2	Commonwealth Bank of Australia	775.9	8.8%
1	BHP Group	782.9	8.8%
		\$ Million	Portfolio
		Total Value	% of

As percentage of total portfolio value (excludes cash) 79.9%

Investment by sector at 30 April 2023



- Banks 18.6%
- Materials 14.9%
- Healthcare 14.7%
- Industrials 12.9%
- Other Financials 9.0%
- Consumer Discretionary 7.2%
- Communication Services 6.3%
- Consumer Staples 5.3%
- Energy 3.3%
- Real Estate 3.3%
- Information Technology 2.4%
- Cash 2.1%

Important Information

This information has been prepared by Australian Foundation Investment Company Limited (AFIC)(ABN 56 004 147 120) and is provided by its subsidiary Australian Investment Company Services Limited, holder of Australian Financial Services Licence 303209 (Provider). To the extent that this information includes any financial product advice, the advice is of a general nature only and does not take into account any individual's objectives, financial situation or particular needs. Before making an investment decision an individual should assess whether it meets their own needs and consult an appropriately licensed financial adviser. The information contained in these materials have been prepared in good faith. However, no warranty (express or implied) is made as to the accuracy, completeness or reliability of any statements, estimates or opinions or other information contained in these materials (any of which may change without notice) and to the maximum extent permitted by law, the Disclosers disclaim all liability and responsibility (including, without limitation, any liability arising from fault or negligence on the part of any or all of the Disclosers) for any direct or indirect loss or damage which may be suffered by any recipient through relying on anything contained in or omitted from these materials. A copy of the relevant Financial Services Guide can be found on AFIC's website: www.afi.com.au

^{*} Indicates that options were outstanding against part of the holding