HFA Holdings Limited ACN 101 585 737



28 January, 2010 ASX/MEDIA ANNOUNCEMENT

HFA HOLDINGS LIMITED - MARKET UPDATE

International fund manager holding company HFA Holdings Limited (ASX: HFA) has today provided an update on the company's performance for the six months to 31 December, 2009.

The company expects to report EBITDA (before non-cash equity settled transactions) for the half-year of \$13.8 million and EBITDA (after equity settled transactions) of \$11.4 million. The company expects Net Profit Before Tax of \$2.1 million.

Funds under Management (FUM) at the end of the half-year were \$5.54 billion falling less than 1.5%, from \$5.62 billion at 30 June 2009. Assets under Management (AUM) at the end of the half were \$5.65 billion, down 8% from \$6.16 billion at 30 June 2009.

The decrease in AUM was primarily due to the continuing deleveraging of the HFAAM products during the half-year. As at 31 December 2009, only \$113million of leverage remains in the HFAAM products.

In US dollar terms, Lighthouse has experienced a 10% growth in AUM for the half-year due to the strong performance of its core products and an overall positive net inflow for the half. AUM appears flat in Australian dollar terms as this growth has been off-set by the higher Australian dollar compared to 30 June 2009.

The interim results are currently undergoing Auditor review and are expected to be released to the market on 23 February 2010.

For further market commentary please refer to the attached presentation.

ENDS

Media Enquiries: Spencer Young Chief Executive Officer HFA Holdings Limited (02) 8302 3316



Market Update **HFA Holdings Limited (ASX: HFA)**

28 *January 2010*

HFA HOLDINGS LIMITED ABN: 47 101 585 737

Level 5, 151 Macquarie Street Sydney NSW 2000

> Telephone: (02) 8302 3333 Facsimilie: (02) 9252 4580

E-mail: info@hfaholdings.com.au Website: www.hfaholdings.com.au

Florida London Hong Kong Brisbane Sydney Melbourne

Disclaimer

This presentation has been prepared by HFA Holdings Limited (HFA) and is supplied on the following conditions which are expressly accepted and agreed to by each interested party (Recipient).

The information in this presentation is not financial product advice and has been prepared without taking into account the objectives, financial situation or needs of any particular person.

This presentation is being provided to the Recipient as a person to whom a disclosure document is not required to be given under chapter 6D of the Corporations Act 2001, and in receiving a copy of this presentation the Recipient warrants that it is such a person. This presentation does not purport to contain all of the information that may be required to evaluate HFA and the Recipient should conduct their own independent review, investigations and analysis of HFA and of the information contained or referred to in this presentation.

None of HFA or their representatives and their respective employees or officers (collectively, the **Beneficiaries**) make any representation or warranty, express or implied, as to the accuracy, reliability or completeness of the information contained in this presentation or subsequently provided to the Recipient or its advisers by any of the Beneficiaries, including, without limitation, any historical financial information, the estimates and projections and any other financial information derived there from, and nothing contained in this presentation is, or shall be relied upon, as a promise or representation, whether as to the past or the future. **Past performance is not a reliable indicator of future performance.** The information in this presentation has not been the subject of complete due diligence nor has all such information been the subject of proper verification by the Beneficiaries.

The information in this presentation is **not personal financial product advice** and has been prepared without taking into account the objectives, financial situation or needs of any particular person. Before making an investment decision to invest or continue to hold investments in any of the HFA Group Funds, you should obtain, read and consider the respective Offering Documentation, as supplemented by a supplementary Product Disclosure Statement where applicable, (collectively PDS), issued by HFAAM or Lighthouse Partners.

Except insofar as liability under any law cannot be excluded, the Beneficiaries shall have no responsibility arising in respect of the information contained in this presentation or subsequently provided by them or in any other way for errors or omissions (including responsibility to any person by reason of negligence).

Update for the FY2010 half-year

AUM & FUM

AUD5.7bn

- AUM as at 31 FUM of AUD5.5bn, broadly unchanged since 30 June 2009
- December 2009 of AUM of AUD5.7bn, a reduction of 8% since 30 June 2009
 - Decrease in AUM has been primarily due to the continuing deleveraging of the HFAAM products during the half-year. As at 31 December 2009, only AUD113m of leverage remains in the HFAAM products.
 - In US dollar terms, Lighthouse has experienced a 10% growth in AUM for the half-year due to the strong performance of its core products and an overall positive net inflow for the halfyear. AUM appears flat in Australian dollar terms as this growth has been off-set by the higher Australian dollar compared to 30 June 2009.

- Fund flows Lighthouse fund flows for H1 2010 are positive AUD30m, with 5 of the 6 months of this first half recording net inflows.
 - HFAAM fund flows have been negative, primarily driven by the withdrawal windows offered by the HFA Diversified Investments Fund.

Results

results reflect full impact of the reduction in AUM due to the Global **Financial Crisis**

- **FY2010 interim** HFA Holdings expects half-year results to be:
 - EBITDA before equity settled transactions of \$13.8m
 - EBITDA after equity settled transactions of \$11.4m
 - Net profit before tax of \$2.1m
 - The interim results are currently undergoing Auditor review and are expected to be released to the market on 23rd of February 2010.

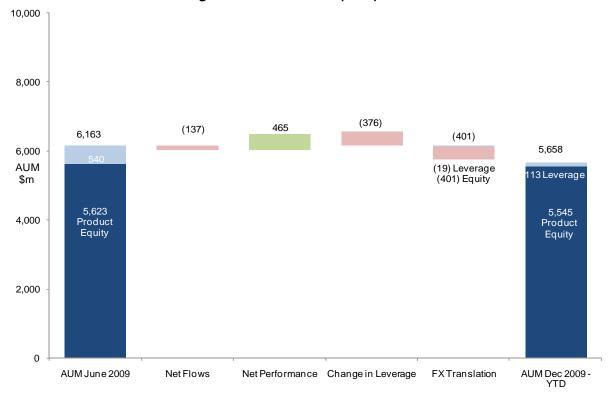
AUM & FUM

	HFA Asset Management		
\$M	31-Dec-09	30-Jun-09	
Funds Under Management	1,517	1,585	
Assets Under Management	1,630	2,125	

Lighthouse Partners			
31-Dec-09	30-Jun-09		
4,028	4,038		
4,028	4,038		

HFA Holdings				
31-Dec-09	30-Jun-09	% Change		
5,545	5,623	(1%)		
5,658	6,163	(8%)		

HFA Holdings Limited - YTD AUM (AUD) Movements



Lighthouse Partners Product Performance

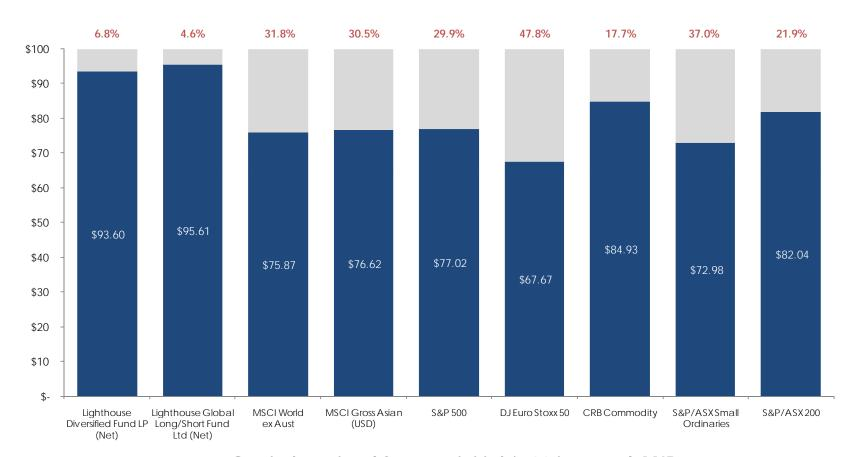
Comparative Fund Returns to 31 December, 2009

	LHP Diversified Fund LP (Net)	LHP Global Long Short Fund Ltd (Net)	MSCI World Ex Au (USD)	MSCI Gross Asian (USD)	S&P/ASX 200 Accumulation Index	Standard & Poor's 500 TR Index (US\$)
1 Month	1.21%	0.73%	1.83%	2.57%	3.74%	1.93%
3 Months	2.18%	0.22%	4.15%	1.80%	3.39%	6.04%
6 Months	8.62%	4.71%	21.86%	14.38%	25.62%	22.59%
12 Months	17.87%	10.01%	29.43%	31.98%	37.03%	26.46%
2 Years p.a.	-4.46%	-2.81%	-11.89%	-11.14%	-8.16%	-10.74%
3 Years p.a.	0.27%	2.48%	-5.41%	-3.93%	-0.70%	-5.63%
4 Years p.a.	3.20%	4.63%	0.46%	0.42%	5.02%	-0.67%
5 Years p.a.	4.22%	6.06%	2.27%	4.87%	8.36%	0.42%
Inception p.a. ¹	8.86%	6.60%	Since inception returns are different for various funds			
Inception Total ¹	205.21%	46.77%				

^{1.} LHP Diversified Fund LP inception being August 1996. LHP Global Long Short Fund Ltd inception being January 2004. Source: Lighthouse, MSCI and Bloomberg Past performance is not an indicator of future performance.

Strong Relative Outperformance for Lighthouse Funds

Investment Value from 1 October 2007 to 31 December 2009¹



Capital retained from an initial \$100 invested AND the % return required to restore the initial capital investment

The above chart represents the period since the previous market high and how the Funds performed against the major market sectors.
SOURCE: Lighthouse, MSCI and Bloomberg.
Past performance is not an indicator of future performance.

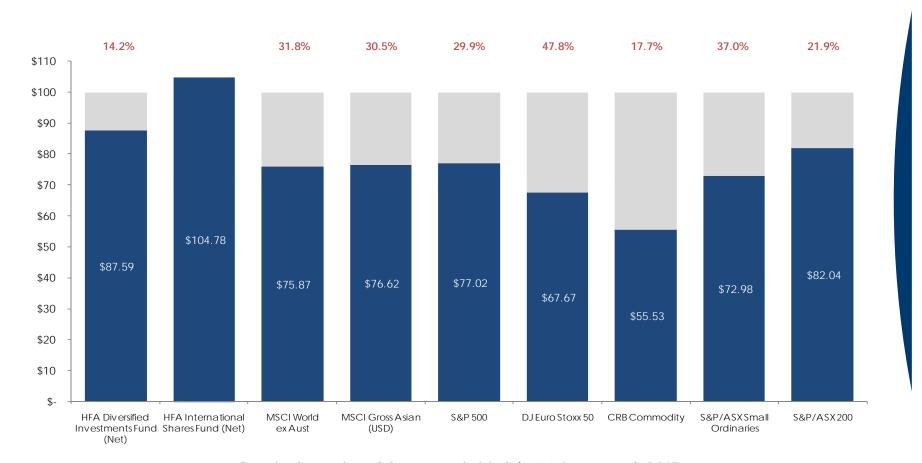
HFA Asset Management Product Performance

Comparative Fund Returns to 31 December, 2009

	HFA Diversified Investments Fund (Net)	HFA International Shares Fund (Net)	MSCI World Ex Au (USD)	MSCI Gross Asian (USD)	S&P/ASX 200 Accumulation Index	Standard & Poor's 500 TR Index (US\$)
1 Month	1.33%	0.67%	1.83%	2.57%	3.74%	1.93%
3 Months	2.19%	0.77%	4.15%	1.80%	3.39%	6.04%
6 Months	9.34%	4.86%	21.86%	14.38%	25.62%	22.59%
12 Months	19.04%	8.19%	29.43%	31.98%	37.03%	26.46%
2 Years p.a.	-7.94%	1.51%	-11.89%	-11.14%	-8.16%	-10.74%
3 Years p.a.	-2.49%	4.63%	-5.41%	-3.93%	-0.70%	-5.63%
4 Years p.a.	0.29%	5.94%	0.46%	0.42%	5.02%	-0.67%
5 Years p.a.	2.17%	7.11%	2.27%	4.87%	8.36%	0.42%
Inception p.a. ¹	4.27%	5.86%	Since inception returns are different for various funds			s funds
Inception Total ¹	44.22%	64.59%				

Strong Relative Outperformance for HFA Asset Management Funds

Investment Value from 1 October 2007 to 31 December 2009¹



Capital retained from an initial \$100 invested AND the % return required to restore the initial capital investment

Half-year earnings guidance

FY2010 interim results reflect full impact of the reduction in AUM due to the Global **Financial Crisis**

EBITDA (before equity settled transactions) \$13.8m

- Result reflects decrease in AUM, in particular from the de-leveraging of HFAAM products.
- De-leveraging of HFAAM products is now largely complete.

EBITDA • (after equity settled transactions) \$11.4m

- Equity settled transactions of \$2.5m (2009: \$12.4m) represents shares provided to employees under the Australian Performance Rights Plan and bonuses to key Lighthouse staff.
- No additional equity settled transactions are expected in the second half of FY2010.

Net profit before tax \$2.1m

Net debt position

to reduce its debt facility

The Company continues • The Company plans a USD8.3m payment, before 31 January 2010. After this payment, the Group's net debt position will be AUD96m (30 June 2009: AUD121m).

Outlook

Industry consolidation will create opportunities for investment performance and market share

Performance

- **Investment** Throughout the first half of this financial year the Group's products have delivered strong risk-adjusted investment returns.
 - On-going rationalisation of the Fund-of-Hedge-Fund industry means that there should be improved opportunities to continue to generate or improve our current investment returns.

AUM & FUM

- We have seen an increase in investor appetite in the US in the absolute return fund space. We expect net fund flows for Lighthouse to continue to be positive.
- The rollout of the managed account platform is complete, with the platform integrated into Lighthouse's existing product offerings. The positive acceptance of the managed account platform should generate significant opportunities for new fund flows.