

#### ASX ANNOUNCEMENT / MEDIA RELEASE

ASX:ABU

17 March 2014

#### **Corporate Presentation – Investorium.TV Presentation**

Mr Darren Holden, Managing Director of ABM Resources NL, will be presenting at Investorium.TV held at Sydney Sky Tower on 17<sup>th</sup> March 2014. The presentation commences at 17:40pm and presents an update on the Company and projects.

Signed

Darren Holden – Managing Director





#### DISCLAIMER

- This presentation has been prepared by ABM Resources NL ("ABM" or the "Company"). It should not be considered as an offer or invitation to subscribe for or purchase any
  securities in the Company or as an inducement to make an offer or invitation with respect to those securities. No agreement to subscribe for securities in the Company will be
  entered into on the basis of this presentation.
- This presentation contains forecasts and forward looking information. Such forecasts and information are not a guarantee of future performance, involve unknown risks and
  uncertainties. Actual results and developments will almost certainly differ materially from those expressed or implied. ABM has not audited or investigated the accuracy or
  completeness of the information, statements and opinions contained in this presentation. Accordingly, to the maximum extent permitted by applicable laws, ABM makes no
  representation and can give no assurance, guarantee or warranty, express or implied, as to, and take no responsibility and assume no liability for, the authenticity, validity,
  accuracy, suitability or completeness of, or any errors in or omission from, any information, statement or opinion contained in this presentation.
- You should not act or refrain from acting in reliance on this presentation material. This overview of ABM does not purport to be all inclusive or contain all information which its recipients may require in order to make an informed assessment of the Company's prospects. You should conduct your own investigation and perform your own analysis in order to satisfy yourself as to the accuracy and completeness of the information, statements and opinions contained in this presentation and making any investment decision.

#### **TECHNICAL STATEMENT / COMPETENT PERSONS STATEMENT**

- The information in this announcement that relate to Exploration Results & Mineral Resources (announced previously and before 1st December 2013) is based on information compiled by Mr Darren Holden who is a Member of The Australasian Institute of Mining and Metallurgy. Mr Holden is a full time employee of ABM Resources NL and has sufficient experience which is relevant to the style of mineralisation and type of deposit under consideration and to the activity which he is undertaking to qualify as a Competent Person as defined in the 2004 edition of the "Australasian Code for Reporting Exploration Results, Mineral Resources and Ore Reserves". Mr Holden consents to the inclusion in the documents of the matters based on this information in the form and context in which it appears.
- The information in this announcement and Appendix C that relate to Exploration Results (announced post December 1st 2013) is based on information compiled by Mr Darren Holden who is a Member of The Australasian Institute of Mining and Metallurgy. Mr Holden is a full time employee of ABM Resources NL and has sufficient experience which is relevant to the style of mineralisation and type of deposit under consideration and to the activity which he is undertaking to qualify as a Competent Person as defined in the 2012 edition of the "Australasian Code for Reporting Exploration Results, Mineral Resources and Ore Reserves". Mr Holden consents to the inclusion in the documents of the matters based on this information in the form and context in which it appears.
- The information that refers to Exploration Results & Mineral Resources (including Appendix B) in this announcement, apart from Appendix C (post December 1<sup>st</sup>, 2013 announcements), was prepared and first disclosed under the JORC Code 2004. This information has not been updated since to comply with the JORC Code 2012 on the basis that the information has not materially changed since last reported.
- Refer to previous Company Press-Releases for full resource estimation details, drill hole details, and intercept calculations. A full list is provided in Appendix C.



## ABM Resources - in this presentation you will see...

An Australian Junior: Developing one of the highest grade open-pit gold deposits on the planet

Pipeline of quality projects and development opportunities

Development & Growth Focus Technically Strong Bold Vision

Regional discovery driven alliances and immense exploration upside 3 discoveries to resource defined in 4 years Old Pirate – High grade development Buccaneer - Bulk tonnage mid-term Hyperion – Optionality

# Board, Management, Structure



#### **Board of Directors**

Senior Management

(MINING ENGINEER)

**Dr Mike Etheridge** Non-Executive Chairman (GEOLOGIST)

**Mr Darren Holden** Managing Director (GEOLOGIST)

Mr Graeme Sloan Non-Executive Director (MINING ENGINEER)

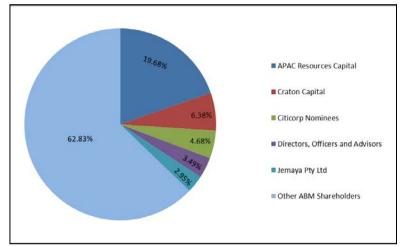
Mr Andrew Ferguson Non-Executive Director (CAPITAL MARKETS / FUND MANAGER)

Mr Brad Valiukas Chief Operating Officer

Company Secretary (ACCOUNTANT)

Ms Jutta Zimmermann General Manager, CFO &

#### **Major Shareholders**



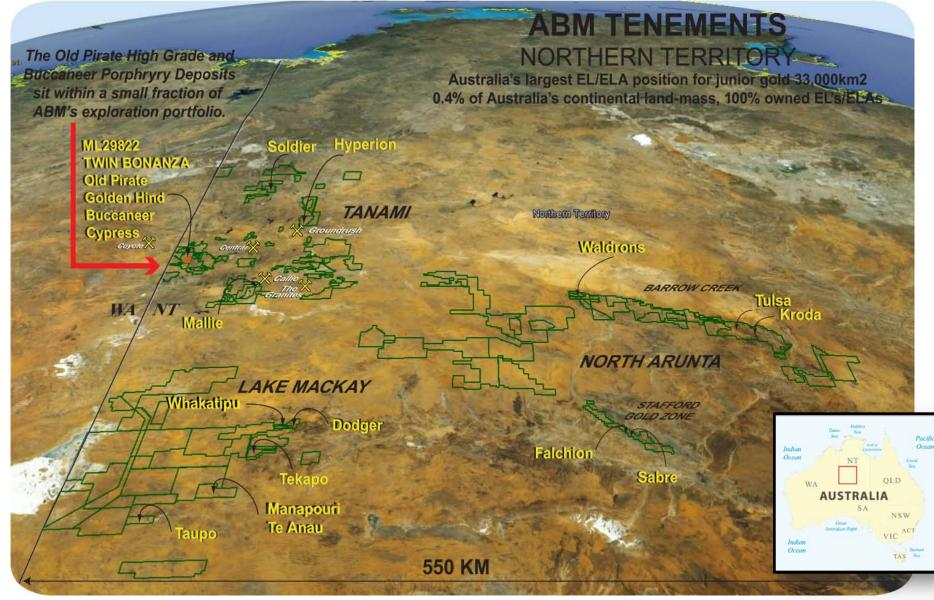
| Market Cap (at 2.6 cents)                      | \$86M  |
|------------------------------------------------|--------|
| Cash (End of quarter Dec 2013)*<br>(debt free) | \$5.1M |
| Share options (1.5c)                           | 208M   |
| Shares on issue                                | 3,293M |
| ASX Code                                       | ABU    |

\*On 13/03/2014 ABM announced a \$19.6M Placement with Pacific Road Capital. Scheduled to close Tranche 1 by 31/03/2014

(refer announcement 13/03/2014)

# **ABM's Significant Landholding**





# Project Summary - 3.6Moz\* in Global Resource



#### OLD PIRATE HIGH-GRADE GOLD PROJECT

- High-grade never before mined gold deposit at surface in Australia.
- Coarse visible gold with excellent recoveries in quartz veins from surface.
- Global Resource estimation (2013):
  - 611,000 ounces at 10.1g/t (top cut 300g/t).
- Trial mining complete.
- High margin open-pit potential.

## BUCCANEER PORPHYRY GOLD DISCOVERY

- **First gold porphyry** discovered in the district.
- **2.67 million ounce** resource at 0.65g/t (0.2g/t cut-off).
- Buccaneer HGZ with:
  - **1.1Moz gold** averaging 2.23g/t gold (1.0g/t cut-off).
- Significant extensional potential with higher grade zones.

## REGIONAL EXPLORATION PORTFOLIO

- Largest land holding in Australia for gold.
- Hyperion 202,200 oz gold resource.
- Clancy Exploration Divestment to **accelerate exploration** at North Arunta regional projects.
- Lake Mackay Exploration Agreement with Independence Group (IGO).
  - 65 new gold anomalies identified with on-going worth prioritising targets.

## TWIN BONANZA GOLD PROJECT 3.4Moz Gold Resource

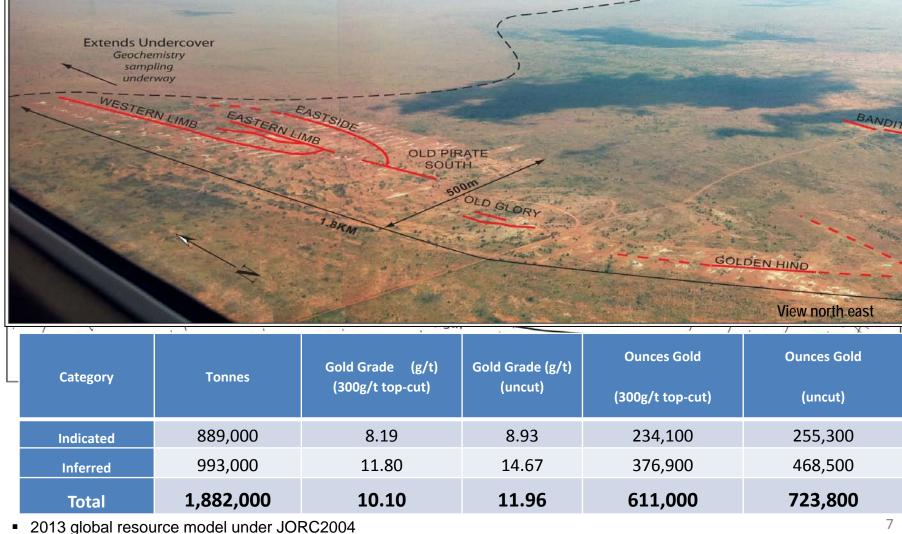
Refer to Appendix B for full Resource Tables.

\*3.6Moz Company global resource = Old Pirate High-Grade Uncut (0.72Moz); Buccaneer global resource 2012 (2.67Moz) + Hyperion (0.2Moz). Refer Appendix B for full details.

# Old Pirate – High-Grade Gold Resource




- 2013 resource completed pre-trial mining.
- Resource checks and changes to geology following trial mining indicate that global resource estimation remains valid.




# Old Pirate – High Quality Ore Potential!





# Old Pirate – High Quality Ore Potential!




# Old Pirate – Our Staged Approach & Why?

ABM RESOURCES NL

- Our alternative to expensive feasibility study process.
  - ✓ Stage 1 trial mining and processing **complete**.
  - Stage 2 expansion to 150Ktpa open pit mining operation 2014.
  - Stage 3 open pit and underground expansion and possible integration of Buccaneer Porphyry? future targets.

- Three key inherent advantages :
  - **High-grade** (5 times typical open-pit grade in Australia).
  - Open pit with NO pre-strip (first scoops contain gold).
  - Gold liberates very easily using gravity methods.







EX2

336n

Selective mining of veins at Golden Hind

0


Quartz vein from Golden Hind

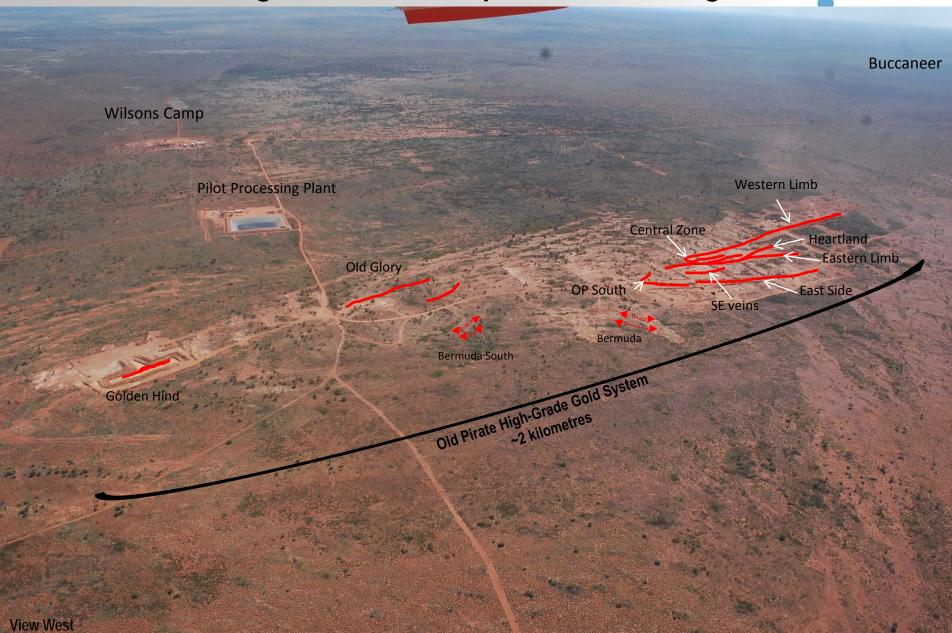


Stockpiling Ore at Old Pirate South

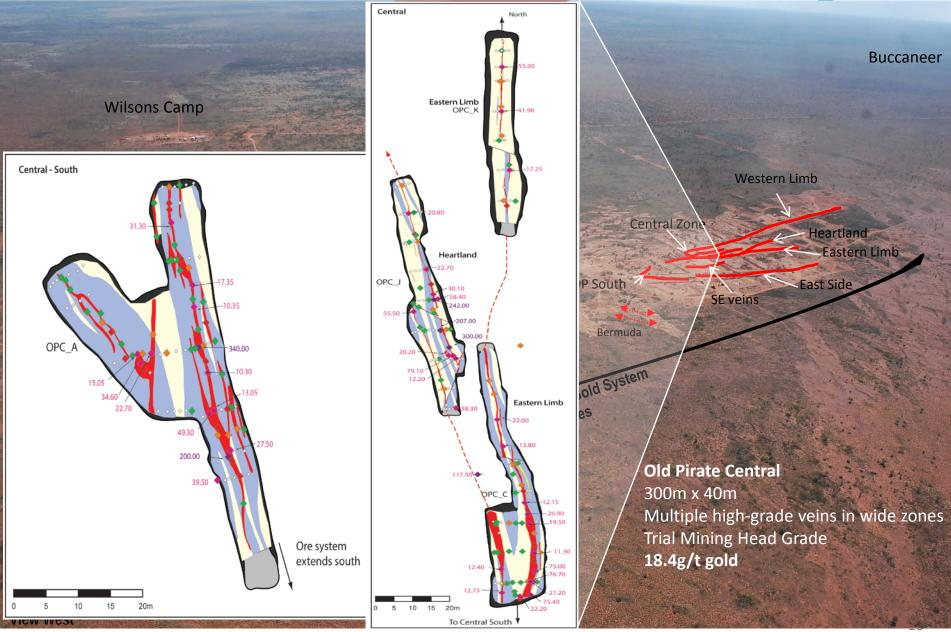




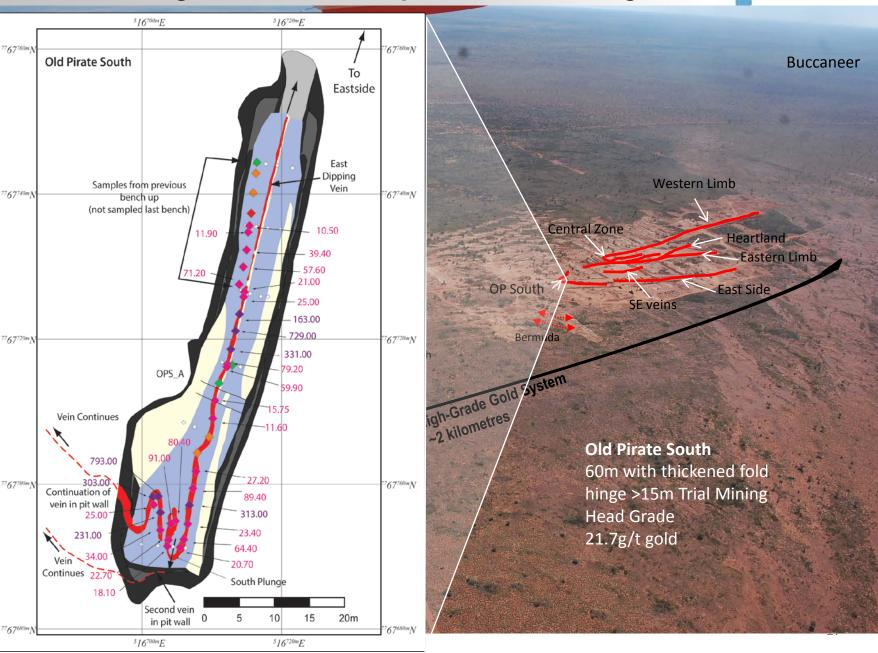





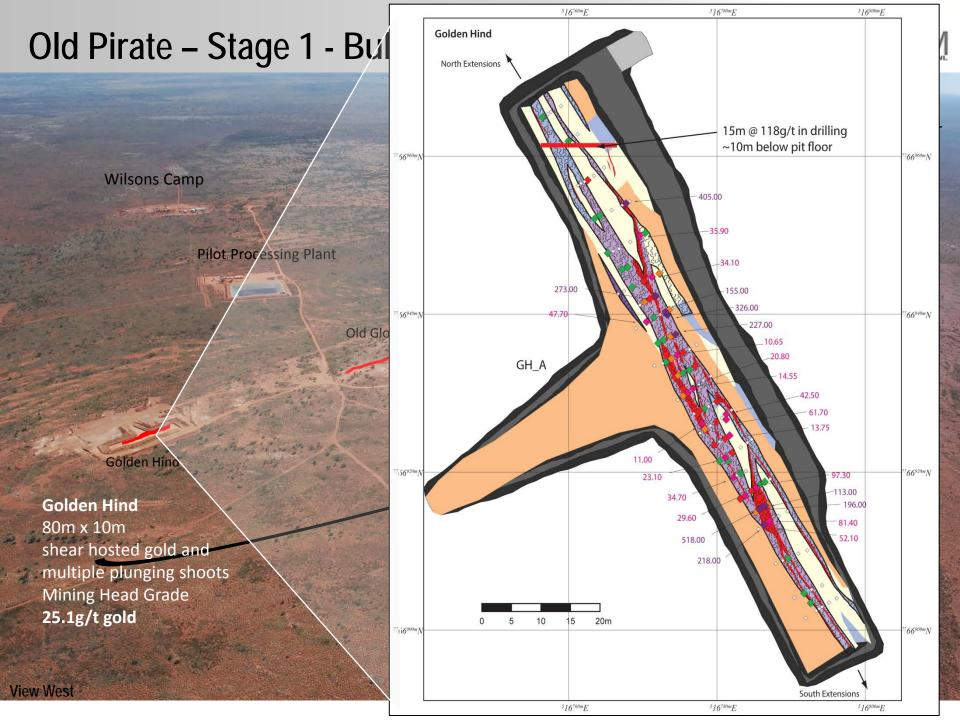




**View West** 

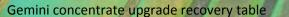






Pilot Processing Plant – Crushing circuit, ball mill, coarse gold jig, knelson concentrator and upgrade tables.

9844 tonnes processed
17.8g/t feed grade (post crush feed conveyor sampling)
>3226 ounces recovered direct
85%+ recovery when operated in steady state (post GIC build up)
Gold-In-Circuit recovery – work in progress .



Gemini concentrate upgrade recovery table



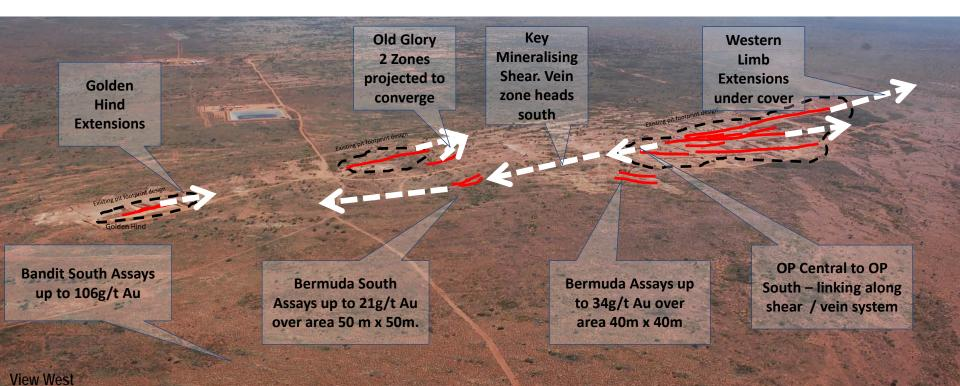
| Answers Generated by trial                                                                                                        | Questions Generated by trial                                                                                           | How to answer the questions                                                                                                                                                |
|-----------------------------------------------------------------------------------------------------------------------------------|------------------------------------------------------------------------------------------------------------------------|----------------------------------------------------------------------------------------------------------------------------------------------------------------------------|
| <ul> <li>Sight mine to geological boundaries<br/>for a high-grade outcome: average<br/>feed grade assay = 17.8g/t gold</li> </ul> | ? Mineralisation is open and continues in several zones but what is the upside and influence on mine-design and scale? | Trench and drill <b>test extensions</b> ASAP to ensure any extensions fit into mine plan.                                                                                  |
| <ul> <li>✓ Overall model behaved as<br/>expected globally.</li> </ul>                                                             | ? The <b>local variations</b> in the geology and grade are important and need to be understood.                        | <b>Infill drill</b> test and continue to map and understand geology.                                                                                                       |
| <ul> <li>On a steady state basis. Gravity<br/>gold recoveries 85% or higher.</li> </ul>                                           | <ul><li><b>"Gold-in-circuit" build up</b> in earlier stages to be reconciled.</li><li>Fine gold recovery?</li></ul>    | <b>GIC clean-out</b> is a work in progress.<br>Test-work on recovery of sub-53 micron<br>design and coarse gold recovery prior to<br>ball mill to manage GIC. Aim for 90%. |
| <ul> <li>Multiple high-grade zones can<br/>be opened up simultaneously.</li> </ul>                                                | Scheduling and mining rate.<br>Currently at 150Ktpa as optimal but<br>could be higher.                                 | Stage 2 design with infill drilling.                                                                                                                                       |

# Old Pirate – Beyond the Trial – Next Steps



## Drill Program – April / May / June 2014

- 30,000m of infill and extensional drilling & trenching program
  - Infill drilling to convert global to local resource (and ultimately reserve).
  - Extensional drilling to test targets generated by geological findings during trial to plug into mine-design.
  - Can we increase the footprint and open-pit resource?



# Old Pirate – Beyond the Trial – Next Steps



## ML Application:

- ✓ Mining agreement with Traditional Owners (via CLC) complete / lodged with ministerial approval.
- ✓ EIS submitted with requests for minor supplemental updates to environmental plan.
- EIS supplemental draft underway to be lodged within 2 weeks.

## Targeting Old Pirate into production as soon as possible & in 2014

- We have <u>NOT</u> moved away from the Staged Development however;
  - Our extensional potential has increased markedly following trial.
    - Test required so as not to sterilise extensions.
  - Our aim is to continue staged approach to properly optimise and ensure we build a long-term and growth focused company.
  - Further information to be made available shortly.

# Twin Bonanza Gold Camp

>80 square kilometres of gold anomalism and 30+ targets.

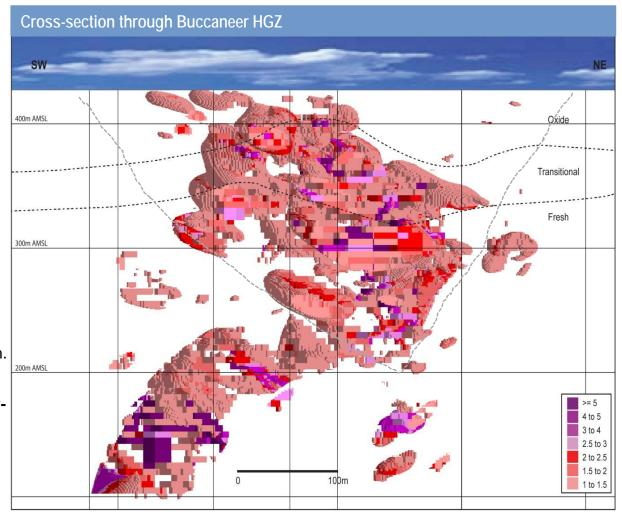
(0) Vampire Rocks up to 83g/t Port-Starboard 52m @ 0.32g/t 18m @ 0.59g/t Port-Starboard trend 14km long anomaly Λ Δ Corsair Casa 1m @ 31.05g/t Old Pirate to Corsair trend 2km by 1km 2km anomaly Cypress 6km long anomaly anomaly in Discovery soil sampling 26m @ 5.53g/t 7m @ 20.13g/t 4km Buccaneer to Old Pirate **Bandit** 1m @ 13.25g/t **Buccaneer** 108g/t rock-chip Caribbean **Old Pirate ∧**Porphyry Discovery Landlubber 36m @ 2.06g/t 611Koz 1.1Moz to Sediments / 5m @ 27.55g/t altered intrusion 2.67Moz Assays up to 8g/t

ABM

( )

# **Buccaneer Gold Porphyry**

- **The first** intrusive related gold deposit discovered in the region.
- Bulk tonnage 127.8Mt @ 0.65g/t gold for 2.67Moz gold.
- Buccaneer HGZ Resource:
  - 15.3Mt @ 2.23g/t gold for 1.1Moz gold (1g/t cut-off).
- Located only 3km from Old Pirate.
- Footprint 650m x 550m.
- True width of higher grade zones >100m.
- Has the scale potential to suggest lowstrip ratio / bulk tonnage mining operation.



# Buccaneer Gold Porphyry – 2013 HGZ Zone



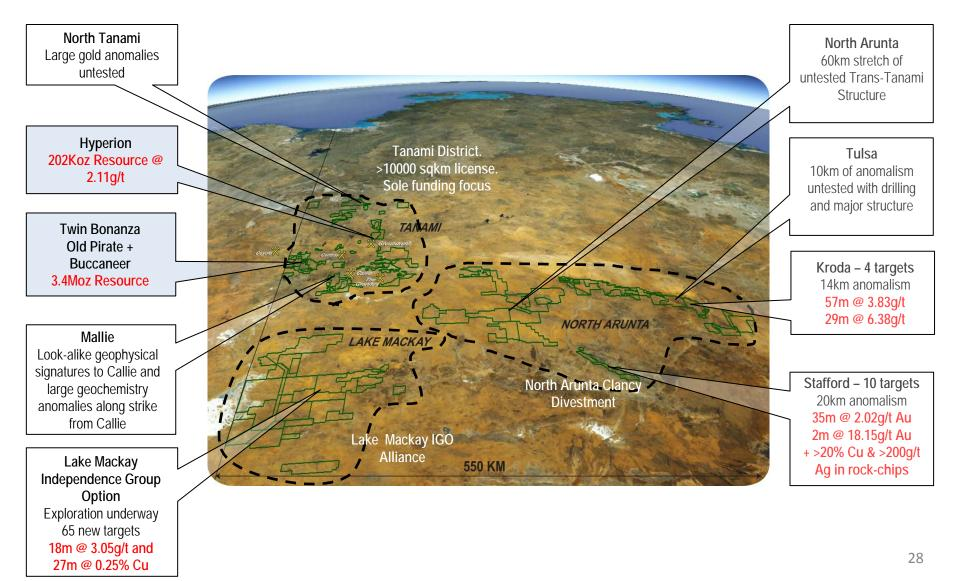
| Buccaneer HGZ Model – View         | East (Indicated Resources Blo | ocks only, Inferred not shown). Gr     | ey transparent area is 0.5g/t grade shell. |
|------------------------------------|-------------------------------|----------------------------------------|--------------------------------------------|
| N                                  |                               |                                        | S                                          |
| 400m AMSL                          |                               |                                        | Oxide -                                    |
| Cypress                            |                               |                                        | Transitional                               |
| Cypress → 56Koz Au                 | 1.35g/t for                   | aribbean                               | Main Buccaneer                             |
|                                    | Directions!                   |                                        |                                            |
| >= 5<br>4 to 5                     | required to                   | ne - further drilling<br>o link models |                                            |
| 3 to 4 0<br>2.5 to 3<br>2 to 2.5 ₹ |                               |                                        | N H M M M M                                |
| 0m AMSL 1.5 to 2 6                 | 7,773,400mN                   | 7,773,000                              | 7,772,600                                  |

| Buccaneer HGZ Resource at 2g/t cut-off. |           |                              |                            |                           | Buccan               | eer HGZ Re | sources a  | t 1g/t cu                    | t-off.                     |                           |                      |
|-----------------------------------------|-----------|------------------------------|----------------------------|---------------------------|----------------------|------------|------------|------------------------------|----------------------------|---------------------------|----------------------|
| Category                                | Tonnes    | Grade<br>(g/t Au)<br>top-cut | Grade<br>(g/t Au)<br>uncut | Ounces<br>Gold<br>top-cut | Ounces Gold<br>uncut | Category   | Tonnes     | Grade<br>(g/t Au)<br>top-cut | Grade<br>(g/t Au)<br>uncut | Ounces<br>Gold<br>top-cut | Ounces gold<br>uncut |
| Indicated                               | 2,261,000 | 3.39                         | 4.17                       | 246,200                   | 303,000              | Indicated  | 7,117,000  | 2.00                         | 2.25                       | 458,500                   | 515,300              |
| Inferred                                | 3,573,000 | 3.75                         | 4.56                       | 431,100                   | 523,500              | Inferred   | 8,183,000  | 2.43                         | 2.78                       | 639,700                   | 732,200              |
| Total                                   | 5,834,000 | 3.61                         | 4.41                       | 677,300                   | 826,500              | Total      | 15,300,000 | 2.23                         | 2.54                       | 1,098,200                 | 1,247,500            |

# **Regional Projects - Overview**



## A multitude of advanced and high priority exploration targets throughout the Central Desert, NT



# **Regional Projects – Independence Group**

-22.25

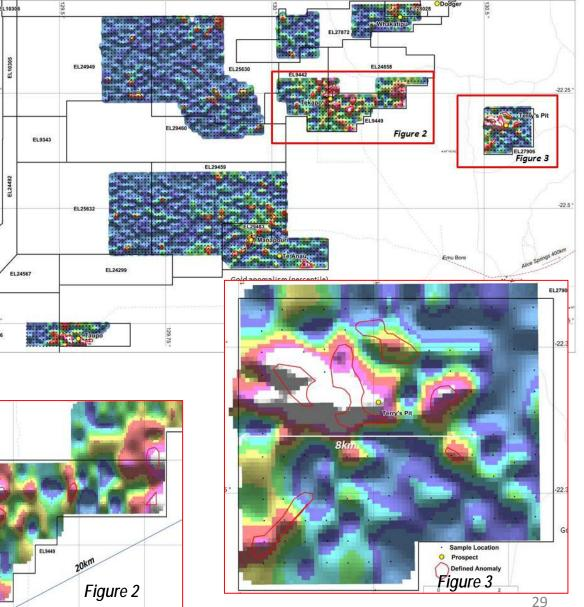
EL24492

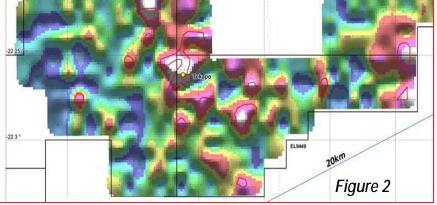
-22.5 \*

-22.75



- Lake Mackay
- IGO a noted company and renowned regional explorer.
- IGO spending initial \$1.6M to earn option.
- 65 new gold anomalies defined in first pass.
  - Tekapo Cluster 20km by 15km
  - Terry's Cluster 8km by 5km.





# Summary – Value

## The Future is

- ✓ **Highest grade** open pit development gold project in Australia.
- ✓ **Staged** development and capex.
- ✓ Extensional exploration upside being tested.
- ✓ **Drilling** commencing shortly.
- Pipeline of future projects Buccaneer, Hyperion, extensional targets.
- Blue-sky upside Lake Mackay (IGO funded), North Arunta (CLY funded), and ABM's portfolio.
- ✓ No debt.
- ✓ **Supportive** register.







## For Further Information Contact ABM Resources NL

Managing Director – Darren Holden CFO & General Manager – Jutta Zimmermann Chief Operating Officer – Brad Valiukas

> www.abmresources.com.au admin@abmresources.com.au Tel +61 8 9423 9777

# **Appendix A - Board and Management**



#### **Board of Directors**

#### Dr Mike Etheridge Non-Executive Chairman

Mr Darren Holden Managing Director

Graeme Sloan Non-Executive Director

Andrew Ferguson Non-Executive Director

## **Senior Management**

Brad Valiukas

Chief Operating Officer

#### Jutta Zimmermann

General Manager, CFO & Company Secretary

Dr Etheridge is a geologist with over 40 years' experience in exploration, mining, consulting and research. Until 2004 he was Chairman of the consulting firm SRK Consulting (Australia), having co-founded its predecessor, Etheridge Henley Williams in 1990. Dr Etheridge is a former board member on Consolidated Minerals and Lihir Gold and is currently Chairman of Zeus Uranium and Clancy Exploration Ltd. Dr Etheridge is an Adjunct Professor at Macquarie University where he has led an industry collaborative resource project on risk and value in mineral exploration.

Mr Holden is a geologist with over 18 years experience in mining and exploration. Mr Holden has previously held the role of Senior Consultant at Fractal Geoscience and was involved in modelling and targeting on a wide range of deposit styles. Mr Holden was a leading member of the team that won the GoldCorp Challenge in 2001. Prior to ABM, Mr Holden was Vice President Exploration for a Vancouver based junior and oversaw the definition of several deposits including a multi-million ounce gold porphyry in Alaska.

Mr Sloan is a Mining Engineer with extensive corporate and operational experience both within Australia and overseas and is currently CEO of Herencia Resources PLC. He has held senior roles with several ASX listed companies, including Managing Director/CEO of Tanami Gold NL, and has been responsible for the successful development, implementation and commissioning of various projects over a range of different commodity types.

Andrew Ferguson is an Executive Director and the Chief Executive Officer of APAC Resources Limited, which is a natural resources investment company listed on Hong Kong Stock Exchange. Mr Ferguson holds a Bachelor of Science Degree in Natural Resource Development and was a mining engineer in Western Australia in the mid 90's. In 2003, Mr Ferguson co-founded New City Investment Managers in England. He has a proven track record in fund management and was the former co-fund manager of City Natural Resources High Yield Trust, which was awarded best UK Investment Trust in 2006. He has also worked for CQS LLP (CQS) in Hong Kong as the Chief Investment Officer for New City Investment Managers CQS and a Senior Portfolio Manager for CQS.

Mr Brad Valiukas is a Mining Engineer with over 16 years management and technical experience in the mining sector. Mr Valiukas has previously held roles of Chief Operating Officer at Focus Minerals Ltd, Deputy Chief Mining Engineer at Mincor Resources and has worked in both open pit and underground mining environments, and is an expert in narrow vein mining. Mr Valiukas holds a Bachelor of Engineer (Mining) from the University of New South Wales and multiple industry based accreditations.

Ms Zimmermann has over twenty years experience in accounting, taxation and management in both Australia and Germany. She is an accountant with an Australian AQF diploma level and a equivalent Australian bachelor degree level from the Furtwangen Polytechnic in Information Technology and is a member of Chartered Secretaries Australia. Ms Zimmermann holds the position of General Manager and Chief Financial Officer with the company and was appointed Company Secretary on 17 April 2007.



| Old Pirate Re | esource Estimat | ion February 201                        | .3.                            |                                 |                        |
|---------------|-----------------|-----------------------------------------|--------------------------------|---------------------------------|------------------------|
| Category      | Tonnes          | Gold Grade<br>(g/t)<br>(300g/t top-cut) | Gold Grade<br>(g/t)<br>(uncut) | Ounces Gold<br>(300g/t top-cut) | Ounces Gold<br>(uncut) |
| Indicated     | 889,000         | 8.19                                    | 8.93                           | 234,100                         | 255,300                |
| Inferred      | 993,000         | 11.80                                   | 14.67                          | 376,900                         | 468,500                |
| Total         | 1,882,000       | 10.10                                   | 11.96                          | 611,000                         | 723,800                |

\*Note - totals may vary due to rounding. Refer press release 4<sup>th</sup> February, 2013 for full details.

# **Appendix B – Resource Statement**



| Buccaneer Higher Grade Zone Resource at 2g/t cut-off. |              |                           |                         |                      |       |                      |  |       |
|-------------------------------------------------------|--------------|---------------------------|-------------------------|----------------------|-------|----------------------|--|-------|
| Category                                              | Tonnes       | Grade (g/t Au)<br>top-cut | Grade (g/t<br>Au) uncut | Ounces G<br>top-cut  |       | Ounces Gold<br>uncut |  |       |
| Indicated                                             | 2,261,000    | 3.39                      | 4.17                    | 246,200              | D     | 303,000              |  |       |
| Inferred                                              | 3,573,000    | 3.75                      | 4.56                    | 431,100              | C     | 523,500              |  |       |
| Total                                                 | 5,834,000    | 3.61                      | 4.41                    | 677,300              | C     | 826,500              |  |       |
| Buccaneer                                             | Higher Grade | Zone Resources            | at 1g/t cut-o           | off.                 |       |                      |  |       |
| Category                                              | Tonnes       | Grade (g/t Au)<br>top-cut | Grade (g/t<br>Au) uncut | Ounces O<br>top-cu   |       | Ounces gold<br>uncut |  |       |
| Indicated                                             | 7,117,000    | 2.00                      | 2.25                    | 458,50               | 0     | 515,300              |  |       |
| Inferred                                              | 8,183,000    | 2.43                      | 2.78                    | 639,70               | 00    | 732,200              |  |       |
| Total                                                 | 15,300,000   | 2.23                      | 2.54                    | 1,098,2              | 00    | 1,247,500            |  |       |
| Buccaneer                                             | Bulk Tonnage | Resource at 0.2           | g/t cut-off             |                      |       |                      |  |       |
| 0.2g/t                                                | cut off      | Million Tonnes            | Gold                    | Gold (g/t) Million C |       | Million Ounces       |  |       |
| Indic                                                 | ated         | 34.0                      | 0.6                     | 0.64                 |       | 0.64 0.702           |  | 0.702 |
| Infe                                                  | rred         | 93.9                      | 0.6                     | 0.65                 |       | 1.970                |  |       |
| Tot                                                   | tal          | 127.9                     | 0.65 2.67               |                      | 2.672 |                      |  |       |

\*Note - totals may vary due to rounding. Refer press release 5<sup>th</sup> February, 2013 and 16<sup>th</sup> April, 2012 for full details.

# Appendix B – Resource Statement



| Hyperion Gold Project Resource Estimation without top-cut. |           |            |         |  |
|------------------------------------------------------------|-----------|------------|---------|--|
| 0.8g/t cut off                                             | Tonnes    | Gold (g/t) | Ounces  |  |
| Hyperion Central                                           | 2,209,000 | 2.14       | 152,100 |  |
| Hyperion South                                             | 768,000   | 2.71       | 66,800  |  |
| Total                                                      | 2,977,000 | 2.29       | 219,000 |  |
| 2g/t cut-off                                               | Tonnes    | Gold (g/t) | Ounces  |  |
| Hyperion Central                                           | 875,000   | 3.36       | 94,400  |  |
| Hyperion South                                             | 272,000   | 5.37       | 47,000  |  |
| Total                                                      | 1,147,000 | 3.83       | 141,400 |  |

| Hyperion Gold Project Resource Estimation with 50g/t top-cut. |           |            |         |  |
|---------------------------------------------------------------|-----------|------------|---------|--|
| 0.8g/t cut off                                                | Tonnes    | Gold (g/t) | Ounces  |  |
| Hyperion Central                                              | 2,209,000 | 2.06       | 146,600 |  |
| Hyperion South                                                | 768,000   | 2.25       | 55,500  |  |
| Total                                                         | 2,977,000 | 2.11       | 202,200 |  |
| 2g/t cut-off                                                  | Tonnes    | Gold (g/t) | Ounces  |  |
| Hyperion Central                                              | 875,000   | 3.17       | 89,100  |  |
| Hyperion South                                                | 272,000   | 4.08       | 35,700  |  |
| Total                                                         | 1,147,000 | 3.38       | 124,800 |  |

\*Note - totals may vary due to rounding. Refer press release 16<sup>th</sup> April, 2012 for full details.

# Appendix C – List of ASX Announcements



### List of ASX announcements relating to technical results in this presentation.

Please refer for intercept calculation method, resource estimation, assay results and sampling techniques etc.

| 25/02/2014 | Trial Mining Update Geological and Grade Control Analysis    | 02/08/2012 Old Pirate High Grade Drill Results 5m @ 52.27g/t gold      |
|------------|--------------------------------------------------------------|------------------------------------------------------------------------|
| 06/02/2014 | 65 Gold Anomalies Identified at Lake Mackay Project          | 01/08/2012 High Grade Gold Drill Results at Buccaneer                  |
| 12/12/2013 | ABM Hits 3000 Ounce Target from Trial Mining                 | 16/07/2012 Phase 3 Surface Vein Sampling Extends Old Pirate            |
| 11/11/2013 | Trial Processing Accelerates at the Old Pirate Gold Project  | 15/06/2012 New High Grade Vein Uncovered at Old Pirate                 |
| 08/10/2013 | Trial Mining and Processing Update at Old Pirate             | 09/07/2012 Phase 2 Surface Sampling on East Side Vein                  |
| 18/09/2013 | Trial Mining and Processing Update at Old Pirate             | 28/06/2012 New Prospect with Coarse Visible Gold at Surface            |
| 04/09/2013 | Processing of High-Grade Material Underway at Old Pirate     | 14/06/2012 High Grade Gold Drill Results Extend Buccaneer              |
| 16/08/2013 | Trial Mining Continues and Commissioning of Plant Underway   | 15/05/2012 Old Pirate Stage 1 Scoping Study Results                    |
| 01/08/2013 | Trial Mining Update at Old Pirate High-Grade Gold Project    | 03/05/2012 2012 Exploration Season Underway                            |
| 03/07/2013 | Trial Mining & Processing Update at Old Pirate Gold Project  | 16/04/2012 3.3 Million Ounces Gold in Resources                        |
| 12/06/2013 | Trial Mining & Processing Update at Old Pirate Gold Project  | 12/03/2012 Hyperion Drill Results show wide mineralised zones          |
| 29/05/2013 | More High-Grade Gold in New Zones Near Old Pirate            | 07/03/2012 Latest Results Extend Eastern Contact Zone                  |
| 29/04/2013 | Bandit Trend Near Old Pirate with Samples to 108g/t gold     | 28/02/2012 Hyperion Best Ever Intercept 35m @ 5.43 g/t Gold            |
| 09/04/2013 | More High-Grade Gold at Old Pirate                           | 08/02/2012 Old Pirate Trenching Extends to 726 metres @ 24.01g/t Gold  |
| 18/03/2013 | Trial Mining Permit Received for Old Pirate Gold Project     | 20/01/2012 ABM and Tanami Gold enter Memorandum of Understanding       |
| 05/02/2013 | Buccaneer Higher Grade Zones Establish Growth Pathway        | 20/01/2012 TAM: Tanami Gold NL and ABM enter MOU                       |
| 04/02/2013 | Significant Upgrade for Old Pirate sets ABM for Trial Mining | 19/01/2012 Impressive Drill Results from Buccaneer Porphyry            |
| 26/11/2012 | Old Pirate Western Limb Widens with High-Grade at Depth      | 18/01/2012 Cypress Zone Drill Results 8m@7.43g/t Au within 87m@1.13g/t |
| 19/11/2012 | New High Grade Veins Uncovered at Surface at Old Pirate      | 5/01/2012 Old Pirate Trenching Update - 582m strike @ 23.98g/t Gold    |
| 16/11/2012 | First Results from Old Glory                                 | 23/12/2011 BRR -ABM extends high grade trenching results at Old Pirate |
| 19/10/2012 | OP Western Limb Extends with Surface Sampling av. 52.3g/t    | 22/12/2011 Old Pirate Trenching Extends to 427m Strike @ 21.85g/t Gold |
| 09/10/2012 | Extensional Exploration Results with Assays up to156g/t Gold | 5/12/2011 Technical and Corporate Update Presentation                  |
| 02/10/2012 | Golden Hind Spectacular Drill Intersections 42m @ 44g/t      | 30/11/2011 Broadcast - MD talks Gold from the Old Pirate               |
| 17/09/2012 | High-Grade Discovery Confirmed at Golden Hind 17m @ 29.43g/t | 29/11/2011 High Grade Old Pirate Phase 2a Trench Results               |
| 05/09/2012 | Old Pirate Test Work – Exceptional gravity Gold Recovery     | 28/11/2011 Twin Bonanza Drill Results Extending Caribbean to Cypress   |
| 20/08/2012 | Exploration Update Golden Hind and New Prospect              | 24/11/2011 Historic Access Agreement Signed for Lake Mackay Regional   |
| 06/08/2012 | High Grade Gold results from the Golden Hind Discovery       | 24/11/2011 Lake Mackay Phase 1 Drill Results                           |
|            |                                                              | 09/11/2011 Drilling Commences at Hyperion                              |
|            |                                                              |                                                                        |

# Appendix C – List of ASX Announcements



#### List of ASX announcements relating to technical results in this presentation. Please refer for intercept calculation method, resource estimation, assay results and sampling techniques etc.

#### 24/10/2011 Further Buccaneer Drill Results

13/10/2011 Old Pirate Trenching Combined Strike Length 166m@19.17g/t Au 11/10/2011 Buccaneer Extension 26m @ 2.9g/t within 18m @ 4.05g/t Gold 27/09/2011 Drilling at Kroda Confirms Second Discovery Camp in the NT 12/09/2011 New Discovery at Cypress Prospect with 26m @ 5.53g/t Gold 07/09/2011 Old Pirate Northern Extensions Further High Grade Results 02/09/2011 Broadcast - ABM Gold Assays over 400 Grams per Tonne 31/08/2011 Old Pirate Northern Extensions High Grade Drill Results 24/08/2011 Drilling Commences at Lake Mackay Copper-Gold Targets 17/08/2011 Caribbean Zone and Buccaneer Deposit Significantly Extended 09/08/2011 Broadcast Spectacular Gold at Old Pirate Northern Extensions 08/08/2011 Spectacular Gold at Old Pirate Northern Extensions 01/08/2011 Further Extensional Buccaneer Drill Results 18/07/2011 Further Extensions at Buccaneer and New Porphyry Discovery 04/07/2011 New Sedimentary Hosted Oxide Gold Discovery at Twin Bonanza 20/06/2011 Drilling Commences at the Kroda Gold Project 17/06/2011 Broadcast -ABM hits New Gold Zone and Extends Mineralisation 16/06/2011 Further Success at Buccaneer - Discovery at Caribbean Zone 09/06/2011 First 2011 Drilling Extends Buccaneer 10/05/2011 Updated Investor Presentation 09/05/2011 Exploration Update Twin Bonanza Program Ahead of Schedule 27/04/2011 Extensional Drilling Underway at Buccaneer Western Zone 04/04/2011 Metallurgical Tests Reveal High Quality Ore - 99.5% Recovery 22/03/2011 Presentation - Twin Bonanza and 1.67 Moz Buccaneer Deposit 21/02/2011 Presentation - 1.67 Moz Gold - And We`ve Only Just Begun 21/02/2011 Maiden Resource Estimation for Buccaneer 03/02/2011 Twin Bonanza Gold Camp Expands to 30 Targets

| 31/01/2011 | New Targets at Twin Bonanza Gold Camp                        |
|------------|--------------------------------------------------------------|
| 13/01/2011 | Buccaneer Porphyry Delivers Impressive Results               |
| 11/01/2011 | Drill Results from the Hyperion Gold Project                 |
| 13/12/2010 | Buccaneer Continues To Grow With Step Out Drilling           |
| 15/11/2010 | 2010 Old Pirate Drilling and Screen Fire Assay Program       |
| 04/11/2010 | ABM adds second drill rig to NT exploration programs         |
| 18/10/2010 | Step Out Drilling at Buccaneer Delivers Excellent Intercepts |
| 22/09/2010 | ABM Continues to Expand Buccaneer Gold Porphyry              |
| 13/09/2010 | Best Intersection at Buccaneer - 202m grading 1g/t Gold      |
| 31/08/2010 | Update Old Pirate High Grade Gold Prospect at Twin Bonanza   |
| 19/08/2010 | Buccaneer Porphyry Gold Drill Results Double Vertical Extent |
| 27/07/2010 | Bonanza Grades at Old Pirate - 5 metres at 274 g/t Gold      |
| 12/07/2010 | Drill Results - 35m at 6.35g/t Au inc 8m at 21.78g/t Au      |
| 07/07/2010 | Exploration Update - Visible Gold at Old Pirate South        |
| 15/06/2010 | Exploration Update from Twin Bonanza                         |
| 24/05/2010 | First Drill Results - High Grade Intercept Extends Sabre     |
| 13/05/2010 | Samples Return 20.3% Copper and 271 g/t Silver               |
| 27/04/2010 | ABM Resources Announces the Commencement of Drilling         |
| 16/04/2010 | Presentation - The Big 8                                     |
| 31/03/2010 | Newmont Transaction Complete - Prioritising 8 Discoveries    |
| 16/03/2010 | Kroda Gold Project - 6 Metres at 25.9g/t Gold                |
| 09/03/2010 | Hyperion Gold Project with 60 m at 2.57 g/t Gold             |
| 02/02/2010 | The Old Pirate High Grade Gold Project                       |
| 01/02/2010 | Detail on the Twin Bonanza Porphyry Gold Project             |
| 28/01/2010 | Acquisition of Advanced Gold Prospects from Newmont          |
| 18/01/2010 | Exploration Update for Reynolds Range Project Area           |
| 07/01/2010 | ABM Provides Exploration Update for Lake Mackay Project 37   |